

FRANCESCA BARIGOZZI - BERTRAND VILLENEUVE

INFLUENCING THE MISINFORMED MISBEHAVER: AN ANALYSIS OF PUBLIC POLICY TOWARDS UNCERTAINTY AND EXTERNAL EFFECTS

pubblicazione internet realizzata con contributo della



Società italiana di economia pubblica

Dipartimento di economia pubblica e territoriale – Università di Pavia

In‡uencing the Misinformed Misbehaver: An Analysis of Public Policy towards Uncertainty and External E¤ects[¤]

Francesca Barigozzi^y Bertrand Villeneuve^z

May 2001

Abstract

We study a situation in which government in‡uences consumers' behaviors by providing both information and incentives. More generally, we propose a methodology for solving models of signal cum cheap talk.

We develop the case of consumption choice in the presence of uncertainty and external e¤ects. The instruments used by the government are information campaigns and taxes. A di¢culty arises because the government would like to bolster these less than perfectly e¤ective tools by delivering biased information to the misbehaver. We study the equilibrium trade-o¤ between informing and o¤ering incentives. Environmental tax policy, anti-smoking campaigns and policy against over-consumption of antibiotics serve as illustrations.

Keywords: information campaigns, tax policy, cheap talk, signaling, skeleton.

JEL: I18, H30, D82.

1 Introduction

As for the "mad cow" disease and other hotly debated issues concerning public health, food safety and the environment, risk controversies have mushroomed.

^yUniversity of Bologna.

^{*}We have received valuable comments, suggestions or corrections from Giacomo Calzolari, Helmuth Cremer, Thomas de Garidel, Bruno Jullien, Alessandro Lizzeri, Maurice Marchand and seminar participants in Bologna, Bolzano, Madrid, Paris, Seattle. Hélène Bories, Patrick Courvalin and Anna Mingardi helped us with the account of antibiotics in the introduction. Errors, in any case, are our own exclusive responsibility.

^zCEA and IDEI, University of Toulouse. Corresponding author: Bertrand Villeneuve, IDEI, Université de Toulouse 1, 21 allée de Brienne, 31000 Toulouse, FRANCE. E-mail: bertrand.villeneuve@cict.fr.

Since policy makers must often assess and communicate such risks, the individuals' con...dence in government or other authorities is a decisive component of policy-making. Our work focuses on communication as disclosing the con‡icts between a benevolent authority and consumers. Two ingredients are indispensable: the public's ignorance of the risk to be regulated and the impossibility for individuals alone to rightly internalize certain negative consequences of their actions. In isolation, each is relatively easy to solve: the former needs information provided to the public; the latter, optimized incentives. But in combination these remedies interfere with one another and result in political confusion when incentives and coercive instruments are defective. The maximization of social welfare does not necessarily imply truthful policies, and consumers know it. Indeed, they are increasingly skeptical of promotional strategies that use the outcome of the scienti...c literature or cite expert advisory committees.

In the present paper, the policy-making process is analyzed as a game in which government wants to in‡uence consumers' behaviors through both tax policy and information campaigns, and where rational consumers react in a Bayesian manner. Instruments being imperfect, the government is often tempted to "improve" behavior by providing biased information. Con...dence, we show, is not easily controlled. Depending on the coordination between government and consumers, the same background data can produce various policies and real e¤ects. We determine the structure of practicable policies and discuss the trade-o¤ between vagueness in communication and distortion of incentives.

Intuence Games We introduce a general methodology for tackling intuence games, i.e. games in which the principal is an informed party who combines di¤erent instruments to transmit information and provide incentives to the agent. The relevant literature was initiated by Crawford and Sobel (1982) and Milgrom and Roberts (1986). Crawford and Sobel (1982) show that the precision of the information depends on the intensity of the contict between the two parties' objectives. Quite recently, these ideas have been applied to political games in which a lobby tries to intuence policy makers.¹ In a major contribution to the rational foundations of advertising, Milgrom and Roberts (1986) model a ...rm that signals its product quality through price and dissipative advertising (burned money) to enhance consumers' willingness to pay for the product. In line with these articles, and contrary to Maskin and Tirole (1992), we are not mainly interested in characterizing optimal mechanisms; rather, we study the combination of imperfect mechanisms, giving priority to their practical structure and consequences.

In a recent development along these lines, starting from the classical model of Crawford and Sobel, Austen-Smith and Banks (2000) show how burning money

¹See Helpman (2000), Presidential Address at the Econometric Society World Congress, Seattle and Grossman and Helpman (2001), for surveys.

can improve cheap talk. In particular, they clearly show why the information transmitted can be perfect, and why the most informative equilibrium need not be the most ecient.

We retrieve these results in our context but using a distinctively di¤erent methodology, that is conceived to be applicable to a variety of models thus enabling us to make other useful ...ndings. First we change the perspective: we show that cheap talk is almost useless when costly signals are available² and explain why more precise equilibria are typically more distorted. Second, rather than searching for the equilibria of a given economy, we de...ne the minimal amount of information (a skeleton) to describe an equilibrium and determine the full set of economies that admit a given skeleton as equilibrium. We prove the uniqueness of the fully revealing equilibrium and characterize it in detail. More generally, the skeleton approach helps understanding of the interaction between costly and free signals and opens the way to interesting comparative statics.

The Analysis of Health and Environmental Policy Our model deals with policies that a¤ect the consumption of commodities that are detrimental to consumers' welfare both individually and collectively. Typically, side e¤ects are due to individual consumption; external e¤ects are due to overall consumption in the economy. Broad-spectrum antibiotics display (apart from the obvious bene...ts) this double negative impact. At the individual level they clear the way to opportunistic infection by more resistant germs;³ and at the societal level, they enhance the resistance of the germs involved in contagious diseases. Analogously, in the case of tobacco and alcohol, one can readily distinguish between disease related to individual consumption and the social damage from passive smoking or the cost to the health care system (not to mention psychosocial issues like drunk driving and addiction).

These two types of negative e¤ects explain why, without government intervention in the form of information or incentives, consumers may not consume e¢ciently. First, side e¤ects are not necessarily recognized by consumers. For example, the real magnitude of side e¤ects of antibiotics is no more than a vague notion for most people; likewise, the risk smokers perceive can be under- or over-estimated (Viscusi 1990). Second, external e¤ects (e.g. the rise of resistant strains, passive smoke) are very largely ignored by consumers in the absence of incentives such as taxes, norms, controls.

²Our proof is direct; an indirect proof is given in Manelli (1996).

³Some broad-spectrum antibiotics decrease the individual's immunological response, and as a consequence new diseases can arise. For example, many antibiotics based on penicillin are used to treat diseases like bronchitis, otitis and tonsillitis caused by di¤erent bacteria (staphilococcus aureus, haemo...lus in‡uenzae, streptococcus pneumoniae). Possible side e¤ects of penicillin consumption are candida albicans and herpes. See Levy (1992) for the medical viewpoint and Brown and Layton (1996) for an excellent economic analysis of the external e¤ects.

Political attitudes towards tobacco are typical of the schizophrenia we discuss in the present work. E¢cient taxation is, generally, di¢cult to establish, but compared to others levies, tobacco taxes are an easy source of funds. Government might try to optimize health and budgetary objectives by manipulating consumers' beliefs on the individual consequences of smoking. Obviously, rational consumers form their opinion with this danger in mind, so the success of such attempts is uncertain. In the same vein, let us remark that the pervasive opinion that consuming a lot of antibiotics may cause individual resistance to the treatment is unfounded. (Actually the problem is the resistance acquired by the germs, which concerns the society rather than the individual strictly speaking). Authorities (which may not be directly responsible for this belief) are clearly tempted not to bother correcting it, since it serves (at a low cost) the practical goal of curbing consumption.

We assume that the government is better informed and benevolent and that it maximizes the utility of the representative consumer.

To support our assumption that the government is better informed, note that the government may appeal to experts (civil servants, professionals, academics) who are able to transform dispersed data and results into operational knowledge. We do not need to assume that this operation is perfect, only that it is performed better by the experts than by the general public. Moreover, informing the public is a never-ending task. We know that discouraging teenagers from smoking require renovated strategies year after year. Though one may think that the "society" is already saturated with information on the relationship between tobacco and cancer, each new cohort of consumers still has to be educated.⁴

Nevertheless, the government confronts the following dilemma: taxes are imperfect instruments, and it is tempting to make them work better by disseminating biased information. This engenders a sort of paternalism: the government wants consumers to consume e¢ciently, but, being unable to commit to neutral and truthful information transmission, it may send interested messages. In our view, in all circumstances where there is some imperfection that impedes economic e¢ciency, taxes must be understood as a metaphor for the entire comprehensive policy package, also comprising contracts, restrictions, standards and norms.⁵

One crucial aspect of the model is the analysis of the tax as a signal that transmits information on the value of side exects. The tax has two consequences: ...rst, by modifying the price it provides an incentive to internalize the external

⁴Publication of rough scienti...c ...ndings in the mass media, though in principle a contribution to the formation of public opinion, may generate in confusion. Sensationalism and caricatures are common. The most telling examples are extreme dietary recommendations.

⁵Causes of imperfection are often related to asymmetric information. In moral hazard models, for example, outcomes are observable, but the contribution of e¤ort cannot be perfectly separated from random e¤ects. As a consequence, contracts are rarely able to implement ...rst-best e¢ciency.

exects; second, it acts as a signal of the value of side exects.

Information campaigns are analyzed as messages, i.e. short statements aiming at informing individuals about the e¤ects of certain goods. The best example are warning labels on cigarette packs or on the hazards of alcoholic beverage. A fundamental characteristic of these campaigns is that they have no direct impact on government's or consumers' utility: they are inexpensive, and to simplify, we can class them as cheap talk messages.^{6;7} This implies that the literal meaning of the information conveyed is vague enough not to be falsi...able. Take the warning label "Seriously Harmful to Health" on cigarette packs. This is not false, but the exact nuance it carries is a matter of social convention (speci...cally, how cheap talk is interpreted). Like taxes, information campaigns are imperfect instruments of policy.

Another crucial element is the analysis of tax distortions. In the model, the sign of the marginal cost of public funds is not restricted a priori. For this reason, the paper draws some practical conclusion from the literature on the "double dividend". In this literature, a tax on a polluting good is welfare-improving for two reasons: it reduces pollution and it also reduces the distortions caused by preexisting taxes. Now it has been shown that the double dividend exists only under certain conditions; in particular, this means that the sign of the marginal cost of public funds is not determined a priori (see Goulder 1995 for a survey).⁸

Finally we show, given benevolent authorities and rational consumers, that the major cause of trouble is lack of government credibility. By de...nition, then, government able to commit ex ante to inform truthfully would not encounter the di¢culties we discuss. If such a government is in place, ...ne. Yet a distrustful attitude on the part of the public towards informed authorities is frequent: people often feel that the government's actions are motivated by economic interest more that by the public interest (think of the di¤usion of information about the HIVcontaminated blood in the eighties in France and Germany, or "mad cow" disease in Europe).

To solve the social game sketched here, we take an approach based on Bayesian equilibrium: people are not systematically fooled and the government tries to make the best of the instruments available. We analyze one possible cause of consumers' distrust, establishing the trade-o^x between the precision of the information transmitted and the optimality of the policy implemented: precision is

⁶See Crawford and Sobel (1982).

⁷Note that our approach remain valid if information campaigns are costly, as long as the cost is independent of the message the authority decides to send. Since the di¤usion cost of "smoke is detrimental to one's health" is the same as that of "smoke is very detrimental to one's health", we can, without generality loss, normalize this cost to zero, if no-message is not a choice.

⁸Actually the marginal cost of public funds can be either positive or negative, depending on the relationship between preexisting taxes and the tax on the harmful good. Our model covers all the cases.

higher with less e Cient political programs, and conversely. We prove that the equilibrium is never e Cient ex ante, and that there exists a unique fully-revealing equilibrium that is almost surely ine Cient ex post.

Plan Section 2 presents the terms of the policy dilemma in the case of commodities a¤ecting health and the environment. Section 3 de...nes the equilibrium. The main body of the paper develops the methodology. After a few results on the structure of the government's preferences (Section 4), the analysis is developed in three steps. First we show that an equilibrium can be summed up by its "skeleton", i.e. a relatively small set of policies satisfying incentive compatibility for the sender (Section 5): Second, we show under what circumstances a given "skeleton" can be implemented in an equilibrium. This is crucial to getting insights into the structure of partially revealing equilibria (Section 6). Finally we characterize the game's unique fully-revealing equilibrium (Section 7). Some implications concerning tax policy for fuels, SO₂ emissions and drugs are discussed in the conclusion.

2 The Model

2.1 The Consumers

Consumers live two periods and the value of their period-2 consumption x_2 is negatively a^xected by period-1 consumption x_1 . Preferences can be written as:

(1)
$$U[x_1] + x_2 i \mu x_1 i \tilde{x}_1$$

where U is the logarithmic utility function.⁹ The consequences of x_1 on period-2 utility pass through two distinct channels:

- ² The term $_{i} \mu x_{1}$ measures side exects due to the consumer's own consumption in period 1. The intensity μ is not precisely known to consumers. The cumulative distribution function F (μ) and its density f (μ); both supported in [μ ; $\overline{\mu}$]; represent consumers' priors on μ : In general, f is continuous and non-negative on the support.
- ² The term _i T_1 indicates the negative externality that depends on T_1 ; i.e. average period-1 consumption in the economy. The intensity \hat{T} is supposed to be known to all the agents.¹⁰ The consumer does not internalize the

⁹Most of the propositions in Section 4 (characterization of the equilibria) do not rely on this restriction on utility, as can be seen in the proofs, but it does improve the legibility of the explicit calculations of the ...rst- and second-best.

¹⁰An alternative model could put uncertainty on ´: In general, though, this uncertainty alone would not exhibit the sort of con‡ict we are pointing at, since the consumer's behavior is not

social consequences of x_1 . This is because there are a large number of atomistic consumers in the economy: each knows that he would a ect the externality only marginally.

Let t be the tax rate set by the government. The representative consumer, not internalizing the externality $\hat{}$; solves:

(2)
$$\begin{pmatrix} max \ E \ [U[x_1] + x_2 \ i \ \mu x_1] \\ s.t. : (p_1 + t)x_1 + p_2x_2 = W \end{pmatrix}$$

where the expected value of utility is conditional on the consumer's information; p_1 and p_2 are the prices for, respectively, period-1 and -2 consumption, and W is the consumer's endowment.

To further simplify the program we normalize p_2 to 1 and p_1 to 0 without loss of generality since the support of μ can be translated to account for the price, which is exogenous: Then we substitute the budget constraint into the objective function and drop the subscripts to write the ...rst period consumption as x: The simpli...ed consumer's program is:¹¹

(3)
$$\max E[U[x]_{i} (\mu + t)x]$$

As a consequence, consumption choice $x^{\scriptscriptstyle \tt X}$ depends on the consumer's information and on the tax rate t:

(4)
$$x^{*}[t; E\mu]$$
 solves $U^{0}[x] = E\mu + t$

that is

(5)
$$x^{\alpha}[t; E\mu] = \frac{1}{E\mu + t}$$

2.2 Social Welfare and the Marginal Cost of Public Funds

The social welfare function that is maximized by the government corresponds to the consumers' utility once the externality and the exact value of side exects are taken into account. The revenue from income-, capital-tax, or other levies is exogenous and taxation is distortionary. Within this public ...nance perspective, we calculate how x should be taxed. In addition to the fact that taxes are imperfect, the government is hampered by its inability to commit to a policy that informs truthfully on the value of μ . In other words, the government is benevolent in that it evaluates consumption in consumers' best interest, but opportunistic because

 $a{\tt \texttt{p}}$ ected by the intensity of the externality. In our speci...cation, consumption does not even depend on $\hat{}$:

 $^{^{11}\}mbox{Notice}$ that the linear part in the preferences also represent the utility from goods other than x:

it does not value truthful information per se, and would deceive consumers provided this induces "better" behavior (and reduces the distortions caused by the tax): in short it practices a variety of paternalism.

All consumers being identical, in equilibrium x = x, and the government's objective function can be represented as:

(6)
$$U[x]_{i} (\mu + \hat{x}) + S_{i} (1 + \hat{x}) R$$

where S is the consumer's surplus from public expenditures R: The government raises R with general taxation at the welfare cost (1 +) R; with > i 1: Most partial equilibrium models call parameter the "shadow cost" of public funds; it represents the distortion due to the raising of ...scal revenue.¹²

In our model, R and S remain constant, while a new tax on the good x is added to existing taxes. As modern public ...nance theory has shown, no general conclusion can be drawn about the sign of the shadow cost of taxation when a revenue-neutral substitution between di¤erent taxes is implemented. The sign of , is not restricted a priori and depends on the structure of preexisting taxes (in particular their e¢ciency) and on how they interact with the new tax.¹³

When the government introduces a tax t on good x and revenue tx is devoted to reducing preexisting taxes, (6) becomes, after simpli...cation:

(7)
$$U[x]_{i} (\mu + i_{j} t)x + S_{i} (1 + c_{j})R$$

Comparing (3) and (7), we see that the government's program di¤ers from the consumer's in three ways: superior information on μ ; internalization of $\hat{}$; and the presence of $\hat{}$ in the government's objective function. As for the externality, the consumer does not internalize the e¤ect of his contribution tx on the total distortion caused by taxation.

The case $_{a} > 0$ (preexisting taxes in‡ict a welfare cost larger than R) relates to the recently debated "double dividend" exect. According to this literature, a revenue-neutral substitution of environmental taxes for ordinary income taxes might oxer a double dividend: not only does it (1) improve the environment but it also (2) reduces the costs of the tax system through cuts in distortionary taxes (see Goulder 1995). To intuit this result, assume that x and the other taxed goods (labor included) are gross substitutes. In that case, typically, the tax t reduces the consumption of x and increases the consumption of the other taxed goods. Thus total ...scal revenue increases and taxes on the other goods can be reduced,

¹²See, for example, the shadow cost of public funds used in the theory of regulation (La¤ont and Tirole 1993). In general equilibrium models of taxation (e.g. Ramsey), would be the (endogenous) Lagrange multiplier associated with the government's budget constraint. Under some regularity conditions, the Lagrange multiplier is equivalent to what the theory of costbene...t analysis calls the shadow cost of a marginal change in a public project. See Drèze and Stern (1987).

¹³ For a concise discussion, see Ballard and Fullerton (1992) and Goulder (1995).

which attenuates distortions.^{14;15} Notice that we could also reason in terms of relative e \bigcirc ciency: when 2 > 0 a tax on good x is relatively less distortionary than preexisting taxes; when 2 < 0; it is more distortionary.

Dropping constant terms that are not relevant to policy decisions, we get a reduced form of the government's objective function:

(8)
$$SW[x;t;\mu] \stackrel{\sim}{=} U[x]_i (\mu + \hat{i}_j t)x$$

2.3 Constrained E¢cient Allocations

The …rst-best allocation is de…ned as the allocation that maximizes consumers' utility when μ is known, $\hat{}$ internalized, and the economy is not distorted ($_{\tt s}=0$): This gives $x_{FB}(\mu)=\frac{1}{\mu+\hat{}}$ (see equation (3) with $\hat{}$ instead of t). This allocation can be implemented even without full control over x with the standard Pigovian tax t = $\hat{}$:

The second-best allocation is de...ned as the best the government can attain if consumers are perfectly informed on μ when (1) it is constrained to a linear tax on x; and (2) the marginal cost of public funds is not zero. This can be written as follows:

(9)
$$\max_{t} U[x]_{i} (' + \mu_{i}]_{t} t)x$$
$$s.t. : x = \frac{1}{\mu + t}$$

where the constraint on x corresponds to consumers' reaction function (5) when μ is known. Hence the second-best consumption and tax rate are:

(10)
$$\begin{array}{l} \frac{1}{2} \\ x_{SB}(\mu) = \frac{1}{(1+\sqrt{2})\mu} \\ t_{SB}(\mu) = (1+\sqrt{2})\mu \end{array}$$

Because of the "double dividend"; the second-best tax is higher than the …rst-best when $_{}> 0$. The opposite holds for $_{}< 0$: For a given $_{}$; the tax rate is strictly increasing (decreasing) with respect to μ when $_{}> 0$ ($_{}< 0$): In any case, it is important to note at this step that the tax rate is potentially informative on the value of side e^xects.

Straightforward calculations lead to a sort of Ramsey-Boiteux pricing rule:¹⁶

(11)
$$\frac{t_{SB}(\mu)_{i}}{t_{SB}(\mu)} = \frac{1}{1+\frac{1}{2}}$$

 $^{^{14}}$ Complementarity between x and the other taxed goods allows the same reasoning to hold when $_{\rm s}$ < 0.

¹⁵ The same reasoning in terms of substitutability and complementarity between x; the other goods, and the public project (...nanced by R) applies. In other words, the cost of public funds also depends on the interaction between the public expenditures and the taxed activities.

¹⁶A similar expression can be found in Sandmo (1975). See also Bovenberg and van der Ploeg (1994).

where " $i = \frac{e_x^{\mu}}{e_t x^{\mu}} = \frac{t}{\mu+t}$ is the tax elasticity of demand. As tax elasticity is decreasing in μ for all t; (11) shows that for positive j; the stronger the side exects, the higher the tax. For negative j, the opposite holds:

From (8), and for a given tax t; the marginal net external exect of consumption x is i_j t; where i is for external exects sensu stricto, and j_j t for the exects of the tax on public ...nance that the consumers do not internalize. Assume that $j_j > 0$: First, the social welfare function (8) shows that, others things (in particular x) equal, the government would prefer to impose a "high" (in fact in...nite) tax, in order to engender large positive externalities. Second, given such positive externalities, the government must decide how to tax x in order to make consumers internalize them; according to the Pigou rule jt (i_j, t) should be minimized, and this is attained at $t = t (i_j, t)$. Unfortunately, these two arguments draw in opposite directions and the two goals rely on the same instrument, t. This explains why the optimal trade-ox is $t_{SB}(\mu)$; a value between t and +1.¹⁷

3 The In‡uence Game

The timing of the model is as follows: ...rst the government observes μ ; then it chooses its policy, and ...nally the consumer, observing the policy, updates his beliefs on μ and chooses his consumption level.

A policy $P = (t; m) 2 \mathbb{R} \oplus M$ is composed of the tax rate t and a (cheap talk) "message" m selected from a certain large set, M. Through the choice of a policy P, the government wants to induce the consumer to approach e¢cient consumption. The tax has the two-fold role of incentive and information; cheap talk can only transmit information. We can think of m as composed of a "sentence". We assume that M is broad enough to say what needs to be said; it might be composed, say, of all reasonably short utterances (see, e.g., Farrell and Rabin 1996 on what cheap talk is and is not). It is useful, at this point, to make a distinction between the message the government sends and the consumers' interpretation of it at equilibrium. What really matters is not the message itself but the way the consumer understands the policy. To be clearer, whatever the phrasing of the communication, we concentrate on the meaning (the revised Eµ) that the consumer assigns to every policy.¹⁸

After observing the policy, the consumer updates his priors which are then denoted by $^{1}(P)$ (with $^{1}(P) 2 C([\underline{\mu}; \overline{\mu}])$; the set of probability distributions over

 $^{^{17}}$ When $_{,}$ < 0; with ...xed x, the government would like large subsidies (t ! $_{i}$ 1); t_{SB}(\mu) is between $_{i}$ 1 and T:

¹⁸As an example, let m_1 and m_2 denote two messages sent in a fully-revealing equilibrium. Assume that m_1 corresponds to the word "dog" and m_2 corresponds to the word "cat". This is an equilibrium as long as the receiver understands this language and assigns to the message "dog" the meaning, say " $\mu = \mu_1$ "; and to the message "cat" the meaning, say " $\mu = \mu_2$ "; where μ_1 and μ_2 2 [$\underline{\mu}$; $\overline{\mu}$]:

 $[\underline{\mu}; \overline{\mu}]$: We denote E(μ jP) by **P**(P):

De...nition 1 A perfect Bayesian equilibrium (PBE) of the game is a pure strategy P mapping $[\underline{\mu}; \overline{\mu}]$ into $\mathbb{R}_+ \notin M$ and a belief ¹ mapping $\mathbb{R} \notin M$ into $\mathbb{C}([\underline{\mu}; \overline{\mu}])$ such that:

1. Policies are optimal given beliefs: for each $\mu 2 [\underline{\mu}; \overline{\mu}]$; P(μ) solves

(12)
$$\max SW[x^{*}[t; \mathbf{p}(P)]; t; \mu]:$$

2. Beliefs are rational given equilibrium policy: for each P, $x^{*}[t; P(P)]$ solves

(13)
$$Z_{\mu} = \sum_{x} [U[x]_{i} (\mu + t)x]^{1} (\mu jP) d\mu;$$

where ${}^{1}(\mu j P) \stackrel{}{\frown} \frac{\|_{fP(\mu)=Pg} tf(\mu)}{\mu \|_{fP(\mu)=Pg} tf(s) ds}$; II being the indicator function.

The concern that revised beliefs may not always be well-de...ned is dealt with in Proposition 3, below.

4 Government Policy Preferences

Bad news for communication gurus: the consumer's rationality prevents the government from transforming lead into gold by clever communication strategies. In other words, we preclude any perverse mechanism whereby propaganda can make less desirable states of the world (larger side e¤ects) preferable.

Proposition 1 In any equilibrium, the larger the side exects, the lower the social welfare:

Proof. Let μ_1 and μ_2 be two possible states of the world, $P_1 = (t_1; m_1)$ and $P_2 = (t_2; m_2)$ two equilibrium policies, and x_1 and x_2 the consumption levels induced. If $\mu_1 < \mu_2$; then $U[x_2]_i$ ($(+\mu_1)_i t_2)x_2 t_2 U[x_2]_i$ ($(+\mu_2)_i t_2)x_2$: On the other hand, the incentive constraint of the type- μ_1 social planner reads: $U[x_1]_i$ ($(+\mu_1)_i t_1)x_1 t_2 U[x_2]_i$ ($(+\mu_1)_i t_2)x_2$: By transitivity, we get: $U[x_1]_i$ ($(+\mu_1)_i t_1)x_1 t_2 U[x_2]_i$ ($(+\mu_2)_i t_2)x_2$: Thus the social planner's pay-om decreases with respect to the side emects.

Now let us analyze the government's incentive to manipulate information: that is, the reasons why consumers are likely to be suspicious of the government's actions and claims, and how suspicious.

Remark 1 In equilibrium, any policy P can be analyzed without loss of insight as a pair $(t; \mathbf{p})$, where t is the tax rate, and \mathbf{p} the belief associated to the policy.

We de...ne $\overline{SW}[t; |\mathbf{p}; \mu] \in SW[x^{*}[t; |\mathbf{p}]; t; \mu]$ as the value of a policy characterized by the tax-belief pair $(t; |\mathbf{p})$ for a government of type μ : Reasoning directly on taxbelief pairs allows a simpler analysis of incentive constraints, independently of the cheap talk message chosen. Indeed, incentive compatibility for P (μ) = ($t; |\mathbf{p}\rangle$) and P (μ^{0}) = ($t^{0}; |\mathbf{p}'\rangle$) can clearly be checked by comparing $\overline{SW}[t; |\mathbf{p}; \mu]$ with $\overline{SW}[t^{0}; |\mathbf{p}'\rangle; \mu]$; and $\overline{SW}[t; |\mathbf{p}; \mu^{0}]$ with $\overline{SW}[t^{0}; |\mathbf{p}'\rangle; \mu^{0}]$:

The consumer solves $U^{0}[x] = \mathbf{\hat{p}}(P) + t$: Therefore from (8), we can see that the consumer's choice is equal to the socially optimal consumption when:

(14)
$$\mathbf{9}(P) + (1 + 1)t = \mu + 1$$

Suppose that the consumer is naive and believes whatever the government announces. The government would set the tax rate and induce beliefs so that (14) is veri...ed. Note that the right-hand side of (14) is a constant. When $_{_{\rm o}} > 0$ (t increases social welfare), the government prefers to set high taxes and to induce low beliefs. In other words, it prefers to make the consumer optimistic about side e^xects, and relies mostly on taxation. The opposite is true when $_{_{\rm o}} < 0$ (t yields deadweight losses): the government prefers to make the consumer pessimistic about side e^xects and to drive taxation to its lowest level.

Vis-à-vis a rational consumer, such a policy is obviously never consistent; nevertheless, it provides useful indications on the incentives that the government perceives. For instance, when only cheap talk is available, equation (14) becomes $\mathbf{P}(\mathbf{P}) = \mathbf{\mu} + \mathbf{\hat{z}}$: In this case, the government always has incentives to overstate the value of $\mathbf{\mu}$ so as to make the consumer internalize the externality. The setting then resembles Crawford and Sobel (1982), which as we saw earlier, explains why the health authorities are better o^{\mathbf{m}} when consumers have an exaggerated perception of the side e^{\mathbf{m}} estimation.

Now we become more formal. Policies are restricted to induce ...nite consumption. Thus feasible policies are such that $t + \frac{1}{2} > 0$. The di¢culty here is that indi¤erence curves are not monotonic: there is an optimal policy (unfortunately inconsistent with Bayesian consumers, as we shall show), and utility decreases as the tax and the belief get farther from the optimum. Nevertheless, the following proposition gives us some useful properties to proceed with the analysis of incentive compatibility.

Proposition 2 1. For all μ ; the upper contours of \overline{SW} with respect to t and p are convex.

2. For all μ ; tangents to indi¤erence curves are horizontal along the straight line $(1 + 1)t + p = 1 + \mu$; and vertical along the straight line $t + (1 + 1)t + p = 1 + \mu$; The overall optimum is the intersection of these lines $(t = \frac{1 + \mu}{2}; p = 1; \frac{1 + \mu}{2});$ the optimum with t = 0 is $p = \mu + 1$.

3. Let V(μ) be an indi¤erence curve for type μ passing through (t; β). V(μ) turns continuously clockwise if $_{,} > 0$ (anti-clockwise if $_{,} < 0$) locally at (β ; t) as μ increases and indi¤erence curves related to two di¤erent types cross once at most.

Proof. 1. It su \bigcirc ces to verify that the utility is quasi-concave. To do this, we check that the successive principal minors of the bordered Hessian matrix have alternate signs (odd principal minors must be positive). The bordered Hessian matrix is:

(15)
$$\begin{cases} 2 & \frac{1}{(1+\beta)^2} & \frac{1}{(1+\beta)^2} & \frac{1}{(1+\beta)^2} \\ \frac{1}{(1+\beta)^2} & \frac{1}{(1+\beta)^2} & \frac{1}{(1+\beta)^2} & \frac{1}{(1+\beta)^2} \\ \frac{1}{(1+\beta)^2} & \frac{1}{(1+\beta)^2} & \frac{1}{(1+\beta)^3} & \frac{1}{(1+\beta)^3} & \frac{1}{(1+\beta)^3} & \frac{1}{(1+\beta)^3} \\ \frac{1}{(1+\beta)^2} & \frac{1}{(1+\beta)^2} & \frac{1}{(1+\beta)^3} & \frac{1}{(1+\beta)^3} & \frac{1}{(1+\beta)^3} & \frac{1}{(1+\beta)^3} \\ \frac{1}{(1+\beta)^3} & \frac{1}{(1+\beta)^3} & \frac{1}{(1+\beta)^3} & \frac{1}{(1+\beta)^3} & \frac{1}{(1+\beta)^3} \\ \frac{1}{(1+\beta)^3} & \frac{1}{(1+\beta)^3} & \frac{1}{(1+\beta)^3} & \frac{1}{(1+\beta)^3} & \frac{1}{(1+\beta)^3} \\ \frac{1}{(1+\beta)^3} & \frac{1}{(1+\beta)^3} & \frac{1}{(1+\beta)^3} & \frac{1}{(1+\beta)^3} & \frac{1}{(1+\beta)^3} \\ \frac{1}{(1+\beta)^3} & \frac{1}{(1+\beta)^3} & \frac{1}{(1+\beta)^3} & \frac{1}{(1+\beta)^3} & \frac{1}{(1+\beta)^3} & \frac{1}{(1+\beta)^3} \\ \frac{1}{(1+\beta)^3} & \frac$$

The ...rst principal minor is equal to zero, the second is negative, and we ...nd $\frac{2}{(t+b)^4}$ for the third, which gives result required.

2. and 3. The MRS between t and **9** is

(16)
$$\frac{dt^{\frac{1}{2}}}{d\beta} = \frac{1}{SW = constant} = \frac{1}{1} \frac{1}{1 + 1} \frac{1}{1$$

Its derivative with respect to μ is

which is negative (positive) for $_{,>} > 0$ ($_{,<} < 0$) for $t + \beta > 0$: Tangents to indi¤erence curves being vertical whenever $(+\mu_i t_i (1_i))\beta = 0$, the claim is correct. The optimum is the singular point where both the numerator and the denominator of (16) are equal to zero.

Notice that if one sets aside domain restrictions, upper contours are closed, meaning that two indi¤erence curves related to two di¤erent types, if ever they cross, cross twice at least. Since we have proved here that in the relevant range $(t + \beta > 0)$ crossing occurs once at most, the standard argument based on single crossing can be retrieved.

Figure 1 shows the government's indimerence curves for $\hat{} = 1$; $\mu = 0$; $\hat{\mu} = 1$; $_{s} = :7$ and $\mu = 1$.

Insert Figure 1 here.

We now can prove that the second-best policy is not implementable in a Bayesian equilibrium. Suppose the consumer thinks that the government is playing the second-best strategy. The tax schedule t_{SB} being invertible; if $t_{SB}(\mu)$ is

imposed, the individual can infer μ unambiguously. Nevertheless, it is not possible to implement this allocation in a Bayesian equilibrium. In fact, the ...scal revenue $t_{SB}(\mu)x_{SB}(\mu)$ increases as μ decreases. When $_{,}>0$ and μ is high, the government may have an interest in reporting a lower μ ; in other words in making the consumer optimistic. On the contrary, when $_{,}<0$; the government may have interest in making the consumer pessimistic. Proposition 1 con...rms that the government faces strong incentives to provide biased information.

Corollary 1 The second-best allocation is never an equilibrium if $\frac{1}{2} = 0$:

In fact, at $(t_{SB}(\mu); \mu) = (\hat{ } + \mu; \mu)$; for all μ ; the tangent of the indi¤erence curve of the government is vertical (see point 2 in the Proposition): small changes in the tax have ...rst-order e¤ects, whereas small changes in the beliefs have only second-order e¤ects on the government's objective. Consequently, if $_ > 0$; any policy close to the second-best $(\hat{ } + \mu; \mu)$ but with $t < \hat{ } + \mu$; μ is preferred; this holds for a second-best policy associated with a slightly type. If $_ < 0$; secondbest policies associated with slightly higher types are preferred. In any case, the second-best allocation is not incentive-compatible, which con...rms that the government has a strong incentive to bias its information campaign.

Note in contrast that when $\hat{}_{}=0$; the ...rst-best allocation is implementable in a PBE. Indeed, given that the government has no incentive to lie (see (14)), the tax is speci...cally used to internalize the externality (t = ´), but since the tax rate is uninformative on μ , cheap talk must be used to eliminate asymmetric information. With a slight abuse, equilibrium policies can be written as P = (t = ´; $\beta = \mu$); where information is fully transmitted. This is, of course, a very particular case.

5 Skeletons

Description of all the equilibria given the prior type distribution is di¢cult. So rather than look for equilibria in the traditional way for signalling games, we introduce a di¤erent technique. That is we solve the inverse problem: we ...nd the set of types and the distributions of types that are consistent with a certain equilibrium allocation. This new approach has some relationship with mathematical tools mostly used in imagery (namely Voronoi diagrams, and their dual, Delaunay triangulation) from which we borrow our terminology (the skeleton).¹⁹ The analogy is the following: given a partition of the types, types in each subset applying the same (unknown) policy, and two di¤erent subsets applying di¤erent

¹⁹The idea is basically the following: the Voronoi diagram of a point set P is a subdivision of the plane with the property that the Voronoi cell of point p contains all locations that are closer to p than to every other point of P. The points of P are also called Voronoi generators. Each edge of a Voronoi cell is the bisector of the connection of p to the corresponding neighbour cell. See http://www.voronoi.com/ for theory, algorithms, and examples of applications.

policies, one may want to inquire into the underlying policies. Conversely, given a certain set of policies, and given that the government responds to its incentives, one may be interested in the types that have to be associated with each policy. In all these problems, preferences can be seen as a measure of distance.

The following proposition generalizes the well-known result (Crawford and Sobel 1982, henceforth CS) that all equilibria are "partition equilibria". See also Austen-Smith and Banks (2000).

Proposition 3 Any equilibrium allocation can be implemented in an equilibrium in which there exists a partition of $[\underline{\mu}; \overline{\mu}]$ into a set of intervals fI_kg_{i2K} (K is a minimal set of indices) and a set of policies fP_kg_{k2K} such that (i) the policy chosen in I_k is P_k ; and (ii) k $\in k^0$ implies $I_k \in I_{k^0}$ and $P_k \in P_{k^0}$: Moreover, the exects of policy P_k are entirely characterized by the pair $(t_k; \boldsymbol{\beta}_k)$, where $\boldsymbol{\beta}_k \in$ $E(\mu j P_k) = E(\mu j I_k)$; 8k:

Proof. In this proof, optimal is used in the weak sense. In any PBE, for all P that are equilibrium actions, the set of types for which P is optimal is a convex subset of $[\underline{\mu}; \overline{\mu}]$: To see this, consider the sender's incentive constraint in a given equilibrium. Type μ will prefer policy P₁ = (t₁; m₁) to any P₂ = (t₂; m₂); implying, respectively, consumptions x₁ and x₂, if and only if:

(18)
$$U[x_1]_i$$
 ($\dot{} + \mu_i \ t_1) x_1$, $U[x_2]_i$ ($\dot{} + \mu_i \ t_2) x_2$,
 $\mu(x_2 \ i \ x_1)$, $U[x_2]_i$ $U[x_1] + \dot{}(x_1 \ i \ x_2) + t_2 x_2 \ t_1 x_1$

This equation de...nes either a half straight-line in the space of types $(x_{1i} \ x_2 \in 0)$ or the whole real line $(x_1 = x_2)$. From this, it follows that if policy P is optimal for two values of μ ; then it is optimal for any type that lies between these two values.

Let us denote by $(\mu_1; \mu_2)$; with $\mu_1 \in \mu_2$; an interval in which P₁ is optimal. We now check that there is only one optimal policy in the interval. Suppose, for purpose of argument, that this is not the case, e.g. $9\mu 2 (\mu_1; \mu_2)$ for which both P₁ and P₂(\in P₁) are optimal. Equation (18) thus becomes

(19)
$$\mu(x_{2} \mid x_{1}) = U[x_{2}] \mid U[x_{1}] + (x_{1} \mid x_{2}) + t_{2}x_{2} \mid t_{1}x_{1}$$

Now either $x_1 \in x_2$, and, according to (18), P_1 is strictly preferred to P_2 on one side of μ ; and P_2 is strictly preferred to P_1 on the other side, which is in contradiction with our assumption that P_1 is optimal on $(\mu_1; \mu_2)$; or else $x_1 = x_2$; which implies in turn that $t_1 = t_2$; and (given that consumptions are only a function of the tax and the beliefs) that P_1 and P_2 imply the same beliefs. In this case, P_1 and P_2 are the same in terms of tax and beliefs. Though they may di¤er in their cheap talk dimension, they can be seen as identical, and Remark 1 shows why. If an equilibrium allocation were not implementable by a strategy based on a partition into intervals, then the latter result would be false. Hence, our claim is proven. ■

One substantial implication of this result is that Condition 1 in the de...nition of the equilibrium (Section 3) implies the non-evident property that beliefs in Condition 2 are well-de...ned (indeed, strategies inherit the measurability of the space of types).

Proposition 3 suggests that only a "few" tax-belief pairs are interesting. We can go further and show that only a "few" incentive-compatibility constraints need to be checked to ensure that an allocation is an equilibrium.

De...nition 2 (Skeleton) Let $f\mu_k g_{k2K}$ be a closed subset of $[\underline{\mu}; \mu]$ in which k $\boldsymbol{\epsilon}$ k⁰ implies $\mu_k \boldsymbol{\epsilon} \mu_{k^0}$ (K is a minimal set of indices); and let $ft_k g_{k2K}$ be a set of real numbers. $f(t_k; \mu_k)g_{k2K}$ is said to be a skeleton if and only if $8k; k^0$ 2 K; $\overline{SW}[t_k; \mu_k; \mu_k] = \overline{SW}[t_{k^0}; \mu_{k^0}; \mu_k]$ (incentive compatibility).

One particularity of the skeleton is that any equilibrium to which it is connected is revealing for the types of the skeleton, and for these types only (this is represented by the incentive constraints in the de...nition of skeleton).

Proposition 4 below is the reciprocal of Proposition 3. We exploit the idea that the skeleton represents the essential data that characterize an equilibrium. The type support can be divided into intervals in which the strategy is pooling, and we specify the restrictions on the "tesh" (the distribution F) that may be put on the "bones" (the skeleton) to obtain an equilibrium.

Proposition 4 Let F be the set of type distribution F such that the skeleton $f(t_k; \mu_k)g_{k2K}$ is an equilibrium set of policies. There exists a partition of $[\underline{\mu}; \overline{\mu}]$ into a set of intervals fI_kg_{k2K} with $\mu_k \ 2 \ I_k$ such that: 8F 2 F; 8k; $t(\mathfrak{c}) = t_k$ over I_k and $E(\mu j I_k) = \mu_k$:

Proof. By convention, we denote the lowest element of $f\mu_k g_{k2K}$ as μ_1 ; and the highest as μ_1 : Given μ_k ; we de...ne its successor in $f\mu_k g_{k2K}$ as $\mu_{k+1} \leq \min_{k^0 2K} f\mu_{k^0} > \mu_k g$ (this "+1" is just a convention, inspired by the fact that when K is ...nite, it can be reformulated as a set of successive integers). The type μ_{k+1} is well de...ned since a skeleton is closed.²⁰ We reason on incentive compatibility.

If $\mu_{k+1} \in \mu_k$; we denote by i_k a type which is indimerent between P (μ_k) and P (μ_{k+1}); i.e. $\overline{SW}[t_k; \mu_k; i_k] = \overline{SW}[t_{k+1}; \mu_{k+1}; i_k]$: Given the single crossing property, and given the continuity of the government's welfare function with respect to the true type, i_k is unique and belongs to $[\mu_k; \mu_{k+1}]$: We de...ne I_k =

 $^{^{20}}$ Notice that we assume that $f\mu_kg_{k2K}$ is closed only to simplify our reasoning. This assumption is in facti without loss of generality: if an accumulation point of $f\mu_kg_{k2K}$ were missing (i.e. if $f\mu_kg_{k2K}$ were not complete), we could add it to $f\mu_kg_{k2K}$, with a corresponding accumulation point in ft_kg_{k2K} : Due to the continuity of the incentive constraints, incentives are not reversed, and the skeleton is completed.

 $(\lambda_{k_1}, \lambda_{k_1})$: If the successor of μ_k is μ_k itself (this happens if μ_k is, on the right, an accumulation point in $f\mu_k g_{k2K}$), then $I_k = f\mu_k g$: The lower bound of the lowest interval (i.e. containing μ_1) is $\underline{\mu}$, and the upper bound of the upper interval (containing μ_1) is $\overline{\mu}$: Given Proposition 3, t(\emptyset) = t_k over I_k for all k is incentive-compatible. Finally, to ensure that the equilibrium beliefs of the consumer are Bayesian, it is necessary and su¢cient that F(\emptyset) be such that E($\mu J I_k$) = μ_k :

Conditional expectations (with respect to the policy, or to the interval) are independent of one another. The probability associated with the interval I_k not being constrained, F 2 F can be chosen to be as smooth as wanted.

Figure 2 summarizes the notation and the main properties of the skeleton.

Insert Figure 2 here.

Corollary 2 If two dimerent intervals are associated with two dimerent tax rates, then the tax rate is suCciently informative for the consumer, and the message can be ignored. If there exists k $\mathbf{6}$ k⁰ such that $t_k = t_{k^0}$; then messages are indispensable to signal the right interval and ensure the right beliefs.

When the tax rate is the same for two or more intervals, cheap talk serves to transmit some information. In the terminology of Austen-Smith and Banks (2000), cost-free signalling is intuential if two dimerent cheap talk messages associated with the same tax rate have to be used to distinguish two dimerent intervals.

Similarities with CS are obvious: Propositions 3 and 4 show that the government can use meaningful yet imprecise policies to communicate the side exects to consumers. Since the government has interest in lying on the value of μ to make consumers internalize the externality, powerful communication campaigns would give the government the means of manipulating consumers' beliefs. As a consequence, the government is restricted in equilibrium to vague statements that only specify broad ranges within which μ may lie.

This trade-o^{μ} is classical for readers accustomed to cheap talk: the partition fI_kg_{k2K} entails a loss in precision, but now, if the government wants to lie, it has to pretend that the side e^{μ}ects are in a di^{μ}erent subinterval, which changes consumers' consumption by a discrete amount. Such "big lies" are less attractive than telling the truth.

A less evident conclusion is that there are also considerable di¤erences from CS. The skeleton approach enables us to show that partitions need not be ...nite, meaning that the precision of the message may be arbitrarily high locally. In this sense a new trade-o¤ arises: as precision increases, tax policies are more severely constrained by incentive compatibility, and distortions away from the second-best become large.

6 Partially Revealing Equilibria

We can start to build an equilibrium by choosing a skeleton and ...lling the distribution while preserving conditional expectations. Proceeding in this way, we readily provide examples in which the tax rate is not monotonic, where it is revealing on certain subsets of $[\underline{\mu}; \overline{\mu}]$ with bundles elsewhere, etc. Hence a multiplicity of partially revealing and pooling equilibria are conceivable.

Proposition 4 does not claim that some distribution F always exists. Indeed, even o^x-equilibrium beliefs are constrained to be in [μ ; μ], and we may be short of su¢ciently dissuasive o^x-equilibrium beliefs to support a skeleton. We are nevertheless able to furnish a simple way of extending a skeleton to make F non empty, in other words, to implement the skeleton in a PBE.

Proposition 5 Any skeleton is either directly implementable or can be made implementable by adding one policy (one belief and its associated tax).

Proof. Let us take an un-implementable skeleton. If $\downarrow > 0$; the simplest way to complete it is to add a su¢ciently low type, say $\mu_{min} < \mu_1$; coupled with $t_{SB}(\mu_{min})$. This may mean enlarging $[\underline{\mu}; \overline{\mu}]$ by replacing $\underline{\mu}$ with μ_{min} : If we associate belief μ_{min} with any tax outside ft_kg_{k2K}; we still have a skeleton. To check incentive compatibility, note that if belief μ_{min} is su¢ciently small compared to μ_0 ; it is necessarily too small compared to any type of government drawn in f μ_k g_{k2K}. Moreover t = t_{SB}(μ_{min}) is better than any other value of the tax for a government of type μ_{min} : The new skeleton is now implementable. If $\downarrow < 0$; the same reasoning holds for a large $\mu_{max} > \mu_1$ (coupled with t_{SB}(μ_{max})).

This suggests that, as long as priors are de...ned over a su¢ciently large set, and even if extreme types are extremely unlikely, one may exploit the presence of "scarecrow" types to build equilibria.

Our model dixers signi...cantly from pure cheap talk models. Indeed, with ...nite skeletons, cheap talk doesn't really need to be intuential (i.e. useful), since either all taxes are dimerent or some are identical and we can use the continuity of the incentive constraints to modify the skeleton slightly and make all tax rates dixerent, in which case cheap talk is useless. In other words, suppose that $(t_k; m_k)$ and $(t_{k^0}; m_{k^0})$ are two equilibrium policies with $t_k = t_{k^0} = t$ and $m_k \in m_{k^0}$ (cheap talk is intuential). If we change one of the two taxes, the partition in the skeleton has to be modi...ed, but changes remain small because there are only a ...nite number of bones (hence a ... nite number of continuous incentive constraints) and the welfare cost of changing is arbitrarily low. The extension of this intuition to a large set of signals is not developed here. See Manelli (1996) for another approach to the same sort of result (i.e. cheap talk closes but does not substantially extend the set of equilibrium allocations). The previous reasoning shows that the role of cheap talk as stated in Proposition 4 is sharply diminished, since in a very strong sense cheap talk is almost useless when a costly message (here the tax) is available.

7 Fully Revealing Equilibria

By de...nition, fully informative equilibria have exhaustive skeletons in which all types are represented. Moreover, Proposition 4 implies that the corresponding allocation is a universal skeleton, that is an equilibrium for any distribution F in $[\underline{\mu}; \overline{\mu}]$: The following proposition establishes that for any given $[\underline{\mu}; \overline{\mu}]$ there is a unique fully revealing equilibrium (or a unique universal skeleton), which we characterize in detail.

Proposition 6 There exists a unique fully revealing equilibrium. The tax rate is the unique solution to the ordinary dimerential equation $\frac{t^0}{1+z} = \frac{t_i}{t_i} \frac{t_i}{t_{SB}(\mu)}$ with the boundary condition $t(\overline{\mu}) = t_{SB}(\overline{\mu})$ if z > 0; and $t(\underline{\mu}) = t_{SB}(\underline{\mu})$ if z < 0: In particular:

- 1. Cheap talk is inexective, and the strategy t(t) is strictly increasing and differentiable.
- 2. Consumption decreases with respect to μ :
- 3. If > 0; the tax rate exhibits no distortion at $\overline{\mu}$: For other values, the tax rate is lower than the second-best tax rate and higher than $\frac{1}{1+1}$:
- 4. If ≤ 0 ; the tax rate exhibits no distortion at $\underline{\mu}$: For other values the tax rate is higher than the second-best tax rate and lower than $\frac{1}{1+2}$

Proof. See the Appendix. ■

On the role of cheap talk, it is clear from point 1 that in the fully informative equilibrium all the information is transmitted through the tax rate. When $_> 0$ ($_< 0$); the fully informative equilibrium allocation, compared to the second-best one, is characterized by taxes that are too low (or too high). Moreover, when $_> 0$ ($_> 0$) taxes are decreasing (increasing) with respect to the type.

The di¤erential equation assigns essential roles to the second-best tax and to $\overline{t} = \frac{1}{1+}$: The government (though under incentive constraints) tries to maximize welfare, hence to approach $t_{SB}(\mu)$ as nearly as possible. On the one hand, the closer the tax is to $t_{SB}(\mu)$, the higher social welfare, but the stronger the incentives for lying and the steeper the slope of the revealing tax schedule. On the other hand, for tax rates approaching the suboptimal \overline{t} ; incentives to manipulate beliefs vanish, and the revealing tax schedule ‡attens.²¹

Here lies the origin of the distortion: credibility is gained by moving away from the optimal schedule. Note that if the government could commit ex ante to tax \overline{t} whatever the state of nature μ ; then telling the truth by means of cheap talk would be sequentially optimal since no credibility problem would arise. Unfortunately, this easy credibility would come at the price of a severe lack of e¢ciency!

²¹On the properties of \overline{t} ; see Subsection 2.3.

Figure 3 shows the fully revealing tax rate for i = 1; $\mu = 0$; $\mu = 1$ and j = :3: Notice the indi¤erence curves passing through the equilibrium value for $\mu = :8$ and $\mu = 1$. Figure 4 corresponds to j = i:3 (other parameters are equal to those in Figure 3). This illustrates the non-negligible size of the distortion.

> Insert Figure 3 here. Insert Figure 4 here.

The limited role of cheap talk can also be viewed another way. As $_! 0$; one can ...nd a sequence of fully-revealing equilibrium allocations converging on the ...rst-best where t = $_$ for all μ : However, if we keep restricting the signal to be supported only by the tax, the ...rst-best is not an equilibrium since no precise information on μ can be transmitted: at the limit, cheap talk is indispensable, but very close approximations in which it is not used are available.

In CS, the most informative equilibrium Pareto-dominates, the others ex ante.²² Austen-Smith and Banks (2000) ...nd that this is not true when cheap talk and burning money to signal the type are used together. With our skeleton approach, it is relatively plain that the unique-fully informative equilibrium allocation need not be e¢cient with our approach in terms of skeletons. To see this, take an equilibrium and take its skeleton. The substance of Proposition 4 is that any economy that satis...es the restrictions on the conditional expected type in the intervals associated with the skeleton can implement it in equilibrium. If the mass of an interval where the distortion is substantial is su¢ciently large, then the equilibrium is necessarily ine¢cient ex ante. More generally, given two skeletons, one more informative than the other (a ...ner partition in intervals), the less informative one can be made more e¢cient by choosing the distribution appropriately.

8 Conclusion

We have examined the contict between providing incentives and transmitting information that arises when an informed and benevolent government combines linear taxes and information campaigns. Our model suggests that the government may have trouble gaining credibility for its actions and messages, even though its objective is aligned with the consumers'. The problem is that the government cannot commit to reveal information truthfully. Its instruments being imperfect, it has strong incentives to enhance their impact with providing biased information.

Depending on the kind of distortion that prevails in the ...scal system (i.e. whether the tax generates a "double dividend" or not), the government would like

²²See Theorems 3 and 5 in CS, which say that both the sender and the receiver strictly prefer equilibrium partition with more steps.

to make consumers either pessimistic or optimistic about the exect of consumption on individuals. In the likely case of positive marginal cost of public funds, if consumers were more optimistic, the government could set higher taxes without curbing consumption too severely, and the distortions created by preexisting taxes could be easily alleviated. Fuel taxes are an example: the government may not wish to stress the dangers of motor vehicles in order to preserve this ready source of revenue. The paradoxical consequence is that, at the fully revealing equilibrium, there is a bias towards excessively low taxes.

Our example of negative costs of public funds is quite informal. In France, SO₂ emissions are subjected to a "para...scal" tax: an independent agency is in charge of collecting the tax and also redistributes the proceeds in the form of subsidies for abatement e¤orts. Thus even if the Treasury has positive marginal costs of public funds, the agency may have negative marginal costs. It may be tempting to exaggerate local e¤ects (represented by our μ in the agents'—here the ...rms'— programs) to economize resources wasted in the costly collection/redistribution process. As a result, at the fully revealing equilibrium, paradoxically the agency should be biased towards exaggeratedly high taxes.²³

Another policy implication of the model is that information campaigns à la Crawford and Sobel are practically super‡uous when the social planner can also rely on costly signals. Quite simply, a costly tax is taken more seriously than mere propaganda, and information campaigns characterized by short phrases whose content is too vague to be veri...able ("smoking is harmful to health") are often of very limited e¢cacy. This result is in line with the empirical evidence of Bardsley and Olekalns (1999) on the impact of health warnings on cigarette packs. To be sure, we must distinguish here between information campaigns and "hard information". The former take the form of "free" advertising while the latter implies that the government collects and presents detailed scienti...c evidence in support of its views and that it employs other relays (academics, teachers, social workers, newspapers, etc.), in hopes that credibility will cease to be an issue. This process is slower, but presumably more e¤ective.

References

- [1] Austen-Smith, David (1990): "Information Transmission in Debate," American Journal of Political Science, 124–152.
- [2] Austen-Smith, David and Je¤rey S. Banks (2000): "Cheap Talk and Burned Money," Journal of Economic Theory, 91, 1, 1–16.

²³As far as health policy is concerned, one can imagine that health autorities are driven to deliver cautious messages on the side exects of antibiotics. In equilibrium, however, they must severely limit reimbursements (which is similar to imposing high taxex) to signal toxic drugs.

- [3] Ballard, Charles L. and Don Fullerton (1992): "Distortionary Taxes and the Provision of Public Goods," Journal of Economic Perspectives, 6, 117–131.
- [4] Bardsley, P. and N. Olekalns (1999): Economic Record, 75, 230, September, 225–40.
- [5] Bovenberg, A. Lans and Frederick van der Ploeg (1994): "Environmental Policy, Public Goods and the Marginal Cost of Public Funds," Economic Journal, 104, 444–554.
- [6] Brown, Gardner and David F. Layton (1996): "Resistance Economics: Social Cost and The Evolution of Antibiotic Resistance," Environment and Development Economics, 1, 3, 349–355.
- [7] Crawford, Vincent P. and Joel Sobel (1982): "Strategic Information Transmission", Econometrica, 50, 6, 1431–1451.
- [8] Drèze, Jean and Nicholas Stern (1987): "The Theory of Cost-Bene...t Analysis", in Handbook of Public Economics, II, edited by A.J. Auerbach and M. Feldstein, Elsevier Science Publishers.
- [9] Farrell, Joseph and Matthew Rabin (1996): "Cheap Talk," Journal of Economic Perspectives, 10, 3, 103–118.
- [10] Goulder, Lawrence H. (1995): "Environmental Taxation and the Double Dividend: A Reader's Guide," International Tax and Public Finance, 2, 157–83.
- [11] Grossman, Gene M. and Elhanan Helpman (2001): Special Interest Politics, forthcoming.
- [12] La¤ont, Jean-Jacques and Jean Tirole (1993): A Theory of Incentives in Procurement and Regulation, MIT Press, Cambridge and London.
- [13] Levy, Stuart B. (1992): "The Antibiotics Paradox", Plenum Press, New York.
- [14] Manelli, Alejandro M. (1996): "Cheap Talk and Sequential Equilibria in Signaling Games," Econometrica, 64, 917–942.
- [15] Maskin, Eric and Jean Tirole (1992): "The Principal-Agent Relationship with an Informed Principal, II : Common Values," Econometrica, 60, 1–42.
- [16] Milgrom, Paul and John Roberts (1986): "Prices and Advertising Signals of Product Quality," Journal of Political Economy, 94, 796–822.
- [17] Sandmo, Agnar (1975): "Optimal Taxation in the Presence of Externalities," Swedish-Journal-of-Economics, 77, 1, 86–98.

- [18] Okeke, Iruka N., Laminkanra, Adebayo, Edelman, Robert (1999): "Socioeconomic and Behavioral Factors Leading to Acquired Bacterial Resistance to Antibiotics in Developing Countries," Emerging Infectious Disease, 5, 1, 18–27.
- [19] Viscusi, W. Kip (1990): "Do Smokers Underestimate Risks?" Journal of Political Economy, 98, 6, 1253-1269.

A Appendix

A.1 Proof of Proposition 6

We establish the result in two steps. The ...rst analyzes di¤erentiable fully-revealing equilibria; uniqueness in this category is proved. The second step shows that any fully-revealing equilibrium is essentially identical to the di¤erentiable one.

A.1.1 Di¤erentiable Equilibrium

The analysis follows this plan: reasoning on local incentive compatibility, we ...nd the ordinary di¤erential equation satis...ed by any fully-revealing equilibrium tax policy and we eliminate solutions with tax rates that do not fall between $\frac{1}{1+\frac{1}{2}}$ and the second-best schedule (whichever is the higher); we check global incentive compatibility along the equilibrium policy; we search for o¤-equilibrium beliefs (i.e. associated with o¤-equilibrium tax rates) that discourage deviations. This gives a unique equilibrium.

Local Incentive Compatibility The government prefers $t(\mu)$ (and the implied $x(\mu)$) to $t(\mu + d\mu)$ and to $t(\mu_i \ d\mu)$; taking limits we get

(20)
$$x^{0}U^{0} + t^{0}x + t^{0}x = 0:$$

Given that the consumer's ...rst-order condition is

(21)
$$U^0 = \mu + t;$$

we can eliminate U¹ to get (after simpli...cation)

(22)
$$tx^{0} = i jt^{0}x + (j j)x^{0}:$$

t and x being separable, (22) is easily integrated to give

(23)
$$8\mu; \mu_0: \frac{1}{\frac{1+\lambda}{1+\lambda}} \frac{1}{i} \frac{t(\mu)}{t(\mu_0)} = \frac{\mu}{x(\mu)} \frac{1}{x(\mu_0)} \prod_{i=1}^{n} \frac{1}{x(\mu_0)} \prod_{i=1}^{n}$$

where μ_0 and $t_0 = t(\mu_0)$ are initial conditions. Equations (23) and (5) implicitly but entirely determine the solutions $t(\mu)$ and $x(\mu)$: In particular, x solves

(24)
$$\begin{array}{c} \mu \\ (\mu + \frac{1}{1 + s}) x_{i} \\ 1 \\ x_{i}^{\frac{1}{2}} \\ x$$

By di¤erentiation, we get

(25)
$$x^{0} = \frac{x^{2}}{1 i ((+ (1 + x)))x}$$

The second-order condition is:

(26)
$$0 \ x^{02} U^{00} + x^{00} U^{0} + \ t^{00} x + 2 \ t^{0} x^{0} \ i \ (\ + \mu \ i \ t) x^{00};$$

while the derivative of the ...rst-order condition is:

(27)
$$0 = x^{02}U^{00} + x^{00}U^{0} + t^{00}x + 2t^{0}x^{0} + t^{00}x^{0} + t^{00}x^{0};$$

Simplifying (26) with (27) we get:

$$(28) x^0 \cdot 0$$

Applying (28) to (25) and using (5), we can see that, when $_{}_{}_{}_{}_{} > 0$; $x^{0} \cdot 0$ if and only if $t < _{}_{}_{} + _{}_{}\mu$ and when $_{}_{}_{}_{}_{} < 0$; $x^{0} \cdot 0$ if and only if $t > _{}_{}^{}_{} + _{}_{}\mu$:

Starting from (25) and (22), straightforward calculations prove that the differential equation satis...ed by t is

(29)
$$t^{0} = \frac{\left[i\right] (1 + 1)t}{t + 1} t$$

Global Incentive Compatibility The ...rst- and second-order conditions exclude in...nitesimal deviations. We check that discrete deviations are also precluded.

Let μ be the true value of the side-exects parameter. Using (5) we calculate the derivative of the government's utility with respect to β assuming that the government oxers t(β), thereby inducing x(β) :

(30)
$$\begin{aligned} x^{\theta}(\boldsymbol{\beta}) \cup^{\theta}[x(\boldsymbol{\beta})] + (_{\boldsymbol{\lambda}}t^{\theta}(\boldsymbol{\beta})x(\boldsymbol{\beta})_{\boldsymbol{i}} \quad (\hat{\boldsymbol{\lambda}} + \boldsymbol{\mu}_{\boldsymbol{i}} \ _{\boldsymbol{\lambda}}t(\boldsymbol{\beta}))x^{\theta}(\boldsymbol{\beta})) \\ &= \frac{x^{\theta}(\boldsymbol{\beta})}{x(\boldsymbol{\beta})} + _{\boldsymbol{\lambda}}t^{\theta}(\boldsymbol{\beta})x(\boldsymbol{\beta})_{\boldsymbol{i}} \quad (\hat{\boldsymbol{\lambda}} + \boldsymbol{\mu}_{\boldsymbol{i}} \ _{\boldsymbol{\lambda}}t(\boldsymbol{\beta}))x^{\theta}(\boldsymbol{\beta}) \end{aligned}$$

From (22), we ...nd that the following expression has the same sign as (30)

(31)
$$x(\beta)(t(\beta) + \mu) = 1$$

Using (5), it follows that (30) is positive for $\boldsymbol{\beta} < \mu$ and negative for $\boldsymbol{\beta} > \mu$: This means that incentive compatibility is satis...ed everywhere for equilibrium actions.

Uniqueness of the Di¤erentiable Equilibrium We give the full reasoning for $_{,} > 0$: A symmetrical argument proves the proposition for $_{,} < 0$: We show now that the boundary condition $t(\overline{\mu}) = (+, \overline{\mu})$ is necessary.

Reasoning by contradiction, we show that there exist beliefs compatible with the equilibrium for o^{**x**}-equilibrium actions if and only if the condition is satis...ed. Let t(¢) be a solution to (29) such that $t(\overline{\mu}) < \hat{+} + \overline{\mu} E^{24}$ Given (29), either $t(\mu)$ is systematically below $\widehat{\frac{1}{1+\sqrt{2}}}$ or $t(\mu)$ is strictly increasing. In any case max_µ $t(\mu) < \hat{+} + \overline{\mu}$; we choose an arbitrary (o^{**x**}-equilibrium) t in the interval (max_µ $t(\mu)$; $\hat{+} + \overline{\mu}$) and we denote by **P** the associated belief. Now we prove that there always exists a type µ such that the government prefers policy (t, \mathbf{P}) to policy $(t(\mu); \mu)$:

From Proposition 2, we know that for each μ ; the absolute best policy is $\frac{+\mu}{|\mu|}$ for the tax rate and $i \frac{+\mu}{|\mu|}$ for the belief; moreover, the second-best $(1 + \mu; \mu; \mu)$ is preferred to $(t(\mu); \mu)$: The convexity of the upper contours of the government's objective function implies that any policy in the triangle $4(\mu) = ((t(\mu); \mu); (1 + \mu; \mu; \mu); (\frac{+\mu}{|\mu|}; \frac{+\mu}{|\mu|}); (\frac{+\mu}{|\mu|}; \frac{+\mu}{|\mu|}); (\frac{+\mu}{|\mu|}; \frac{+\mu}{|\mu|}); (\frac{+\mu}{|\mu|}; \frac{+\mu}{|\mu|}); (\frac{+\mu}{|\mu|}; \frac{+\mu}{|\mu|}); (\frac{+\mu}{|\mu|}; \frac{+\mu}{|\mu|}; \frac{+\mu}{|\mu|}); (\frac{+\mu}{|\mu|}; \frac{+\mu}{|\mu|}; \frac{+$

Now we prove that associating belief $\overline{\mu}$ to any tax rate above $t(\overline{\mu})$ does not induce deviations. The value to the government of type μ of imposing $t > t(\overline{\mu})$; thereby inducing belief $\overline{\mu}$; is: $i \log(\overline{\mu} + t) i \frac{(+\mu) \cdot t}{\overline{\mu} + t}$: The root of the derivative with respect to t is $(+\mu)i (1i)\overline{\mu}$ which is lower than $(+,\mu)\overline{\mu} = t(\overline{\mu})$: The value being decreasing with respect to t over $[t(\overline{\mu}); + 1[, t(\overline{\mu})$ is a better move than any $t > t(\overline{\mu})$: Given that equilibrium actions are incentive-compatible, neither $t(\overline{\mu})$ nor t is desirable, compared to $t(\mu)$. By the same reasoning, we can check that, if for $t < t(\underline{\mu})$; beliefs are $\underline{\mu}$; then t is not attractive: for a government of type μ ; the value of imposing $t < t(\underline{\mu})$ is smaller than that of imposing $(t(\underline{\mu}); \underline{\mu})$:

We conclude that the unique revealing allocation found is an equilibrium.

A.1.2 Uniqueness in General

Let us take a fully-revealing equilibrium. Given that the government's preferences, for constant beliefs, are single-peaked with respect to t (a direct consequence of the convexity in Proposition 2), and given the value of its equilibrium strategy, there exist a maximum of two tax rates per μ ; $t_{L}(\mu)$ and $t_{U}(\mu)$; both

²⁴ For $_{_{\rm s}}$ > 0; we already excluded that the tax rate could be higher than the second-best tax rate in the preceding subsection.

being suboptimal (as compared to the second-best) when they are dimerent. More precisely, $t_{L}(\mu) \cdot (\mu) + \mu \cdot t_{U}(\mu)$. The theorem of the maximum ensures that the value of the government's equilibrium strategy is continuous with respect to μ ; therefore functions $t_{L}(\mathfrak{c})$ and $t_{U}(\mathfrak{c})$ are continuous with respect to μ : We denote by \pounds_{L} and \pounds_{U} the subsets of $[\mu; \overline{\mu}]$ leading to a move in the lower and the upper selection respectively. Notice that \pounds_{L} [$\pounds_{U} = [\mu; \overline{\mu}]$ but $\pounds_{L} \setminus \pounds_{U} \oplus \mathfrak{c}$; if mixed strategies are used. For ...xing ideas, the following reasoning assumes that $\mathfrak{c} > 0$:

The ...rst step is to prove that \pounds_U is not dense in any interval of $[\underline{\mu}; \overline{\mu}]$. We reason by contradiction: take J an interval in $[\underline{\mu}; \overline{\mu}]$ in which \pounds_U is dense. Take $\mu_0 \ 2 \ J$; and a strictly monotonic sequence $(\mu_n)_{n_s \ 1}$ in \pounds_U converging to μ_0 : We prove that for all sequences $(\mu_n)_{n_s \ 1}$; $\lim_{n \ 1} \frac{t_{n_i \ t_0}}{\mu_{n_i \ \mu_0}} = \frac{(1+s)t_0}{t_{0i} \ (1+s)t_0}$; where t_n denotes $t_U(\mu_n)$: Indeed, incentive constraints $(\mu_n \ should \ not \ mimic \ \mu_0$; and vice-versa) imply that:

(32)
$$i \log(\mu_{n} + t_{n}) i \frac{\dot{+} \mu_{n} i t_{n}}{\mu_{n} + t_{n}} = i \log(\mu_{0} + t_{0}) i \frac{\dot{+} \mu_{n} i t_{0}}{\mu_{0} + t_{0}}$$

(33) $i \log(\mu_{n} + t_{n}) i \frac{\dot{+} \mu_{0} i t_{n}}{\dot{+} \mu_{0} i t_{0}} = i \log(\mu_{0} + t_{0}) i \frac{\dot{+} \mu_{0} i t_{0}}{\dot{+} \mu_{0} i t_{0}}$

(33)
$$\int \log(\mu_n + t_n) \int \frac{\mu_n + t_n}{\mu_n + t_n} \cdot \int \log(\mu_0 + t_0) \int \frac{\mu_0 + t_0}{\mu_0 + t_0}$$

Therefore, taking a ... rst-order approximation, and multiplying by $(\mu_0 + t_0)^2$ yields (34)

$$0 \quad ((1 +)t_{i})(\mu_{n} \mu_{0}) + (t_{i} \mu_{1})(t_{n} h_{0}) + o(\mu_{n} \mu_{0}) + o(t_{n} h_{1})$$
(35)

$$0 \cdot ((1 + _{s})t_{i})(\mu_{n i} \mu_{0}) + (t_{i} (i_{s} \mu)(t_{n i} t_{0}) + o(\mu_{n i} \mu_{0}) + o(t_{n i} t_{0})$$

The limit of the rate of variations is the same for all sequences, which implies that t_U is dimensionles at μ_0 ; hence dimensionles on interval J .

A solution of the dimerential equation (29) situated above the second-best taxes is not incentive compatible at any point, because the second-order condition is never satis...ed. We can conclude that strategy t_U is not-incentive compatible, and that interval J does not exist.

It is now easy to conclude that \pounds_{L} is dense in $[\underline{\mu}; \overline{\mu}]$: being the complementary set (in an interval) of a set \pounds_{U} which is not dense anywhere, \pounds_{L} is dense. Consequently, t_{L} satis...es the di¤erential equation (29) in a dense subset of $[\underline{\mu}; \overline{\mu}]$, which implies that it does so everywhere. The lower selection is necessarily equal to the unique di¤erentiable equilibrium strategy, since we can apply to $t_{L}(\mathfrak{k})$ the reasoning suited for di¤erentiable equilibria.

It remains now to prove that \pounds_{\cup} contains a ...nite number of points. We take μ_1 and $\mu_2 \ 2 \ \pounds_{\cup}$ (where $\mu_1 \ 6 \ \mu_2$) with corresponding tax rates t_1 and t_2 : Let us denote by $t_i(\mathfrak{l})$ (i = 1; 2) the solution to (29) with maximal de...nition domain passing through t_i at μ_i . Note that either $t_1(\mathfrak{l})$ and $t_2(\mathfrak{l})$ are the same, or one is systematically above the other, because, according to the Cauchy-Lipschitz Theorem, two dimerent solutions to dimerential equation (29) never cross.

Assume for ...xing ideas that $t_2(\mathfrak{k})$ is above $t_1(\mathfrak{k})$: (a) If the two curves are close enough to each other, $t_2(\mu_1)$ is de...ned and is larger than t_1 : Notice that $t_2(\mu_1)$ is closer to the second-best than t_1 : Our study of the incentives when taxes are above the second-best shows that solutions to the di¤erential equations minimize welfare (the second-order condition is violated everywhere): when the type is μ_1 ; t_2 with belief μ_2 is preferred to $t_2(\mu_1)$ with belief μ_1 : By transitivity, t_2 is preferable to t_1 when the true type is μ_2 : This is in contradiction with incentives. (b) If there is an in...nite number of types in \mathbb{E}_U ; we can always exhibit μ_1 and μ_2 which are close enough to each other to apply reasoning (a). We conclude that \mathbb{E}_U contains a ...nite number of points.

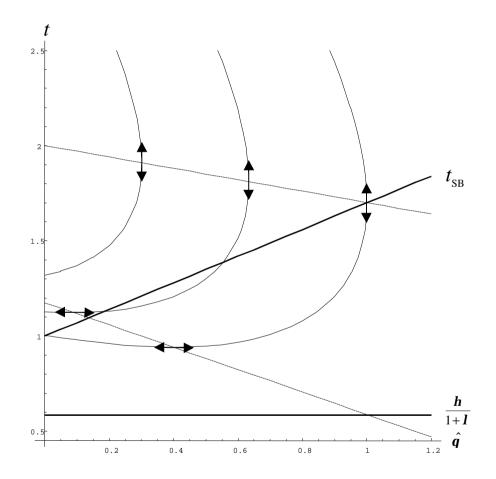


Figure 1: government indifference curves with $\lambda > 0$.

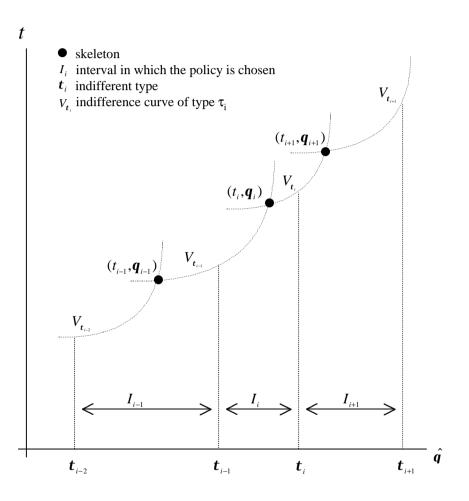


Figure 2: the skeleton.

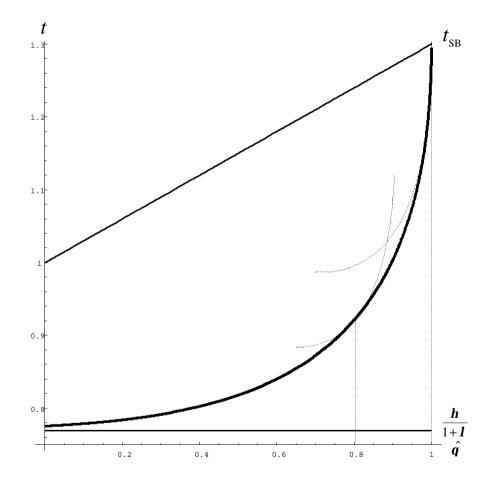


Figure 3: the fully-revealing equilibrium with λ >0.

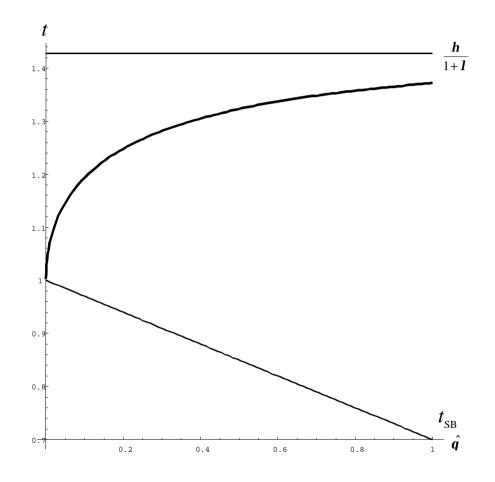


Figure 4: the fully-revealing equilibrium with $\lambda < 0$.