

SUPPLEMENTARY INSURANCE WITH EX-POST MORAL HAZARD: EFFICIENCY AND REDISTRIBUTION

FRANCESCA BARIGOZZI

pubblicazione internet realizzata con contributo della



Supplementary Insurance with Ex-Post Moral Hazard: Efficiency and Redistribution*

Francesca Barigozzi[†]
July 2004

Abstract

This paper investigates the topping-up scheme in health insurance when both the public and the private firms use linear contracts. First, the case with identical consumers is analyzed. The optimal public coverage is derived both when the firms plays simultaneously and when they play sequentially. In the former case consumers are over-insured, whereas, in the latter case, the second-best allocation is obtained. Then, consumers' heterogeneity is introduced: consumers differ in their wage rate and labour supply is endogenous. It is assumed that the public coverage is uniform and health expenditures are financed by linear taxation. Results show that, in the sequential game, the optimal public coverage is negative and consumers are under-insured.

JEL classification: D82, I11, I18.

Keywords: private and public health insurance, ex-post moral hazard, topping-up, redistribution.

1 Introduction

Risk-averse consumers demand health insurance because medical expenses are uncertain. They pay a premium before the realization of the risk and they receive an indemnity if the illness occurs. The consumer's health status is not perfectly observable by the insurer, as a result the indemnity is generally directly related to the health care costs. Thus, health insurance covers the *financial risk* associated with buying medical care.

This paper focuses on the relationship between insurers and consumers when insurers are both private and public. In particular it analyses the effect of expost moral hazard on the demand for care when consumers are covered by a mixed insurance scheme. The mixed system explicitly considered in the paper is

 $^{{}^*\}mathrm{The}$ author thanks Matteo Lippi Bruni, Lise Rochaix, and particularly Giacomo Calzolari for helpful discussion.

 $^{^\}dagger \text{University}$ of Bologna. Department of Economics, Strada Maggiore 45, 40125 Bologna, Italy. E-mail: barigozz@spbo.unibo.it

the topping-up scheme (as opposed to the opting-out) which is actually the system most widespread among developed countries.¹ This system is characterized by the public insurance covering a part of the individuals' health expenditure (a package of essentials), and a voluntary private policy topping up the remaining services.

As is well known, ex-post moral-hazard is a consequence of health insurance: insurance coverage reduces the marginal price of care and induces additional consumption. This inefficiency is obviously increased by the presence of supplementary coverage because the latter reduces the marginal price of care even more. Since the mid-1980s developed countries have significantly and progressively increased the role of voluntary insurance in their health systems, and some authors are skeptical about the way private policies have been introduced and mixed schemes have been structured. In particular Blomqvist and Johansson (1997), Selden (1997), Pauly (2000) argue that private supplementary coverage can have spillover effects, increasing the cost of public coverage. But none of these authors has analyzed in detail the inefficiency induced by the mixed health insurance coverage. The present paper tries to feel this gap by showing how, in equilibrium, the public policy changes when the public and the private insurers move simultaneously or sequentially. In particular, when the firms play simultaneously, both coverages are positive and the standard inefficiency of Nash equilibria is retrieved; whereas, when the firms play sequentially, the public insurer provides zero coverage and the second-best allocation is implemented.

As empirical evidence has shown in the case of the Medicare program in the US and concerning French mixed coverage (Wolfe and Goddeeris (1991), Ettner (1997) and Henriet and Rochet (1998)), another important problem with currently available mixed systems is that supplementary insurance is purchased by wealthier consumers. In particular in many developed countries public coverage is uniform and limited and richer people complement public insurance with private coverage. As a result, supplementary insurance can seriously affect horizontal equity.

A recent literature has analyzed mixed insurance schemes to investigate whether providing public coverage when consumers can supplement in the private market is efficient. Rochet (1991), Cremer and Pestiau (1996) and Henriet and Rochet (1998) showed that, without ex-post moral hazard, public coverage is welfare improving if public insurance redistributes both from the rich to the poor and from the low- to the high-risk, that is if the correlation between wage rates and morbidity is negative. Petretto (1999) and Boadway et al. (2001) and (2004) extended the previous models to the case of ex-post moral hazard (and, for the last work, adverse selection in the insurance market). The result is now ambiguous: the public insurer may want to set either a tax or a subsidy on health care expenses. Only with quasi-linear utility functions and for a sufficiently high negative correlation between wage rates and morbidity, Boadway et al. (2001) and (2004) find that a positive public coverage is welfare improving.

¹The countries in which the opting-out system has developed are Germany, Ireland and the Netherlands. Most other countries are characterized by the topping-up system: Finland, France, Belgium, Sweden, the UK, the US, Canada and Australia.

Some important questions are still open. Suppose that the correlation between wage rates and morbidity is not sufficiently high such that a positive public coverage is not welfare improving according to the before mentioned literature. In this case, how does moral hazard affect the optimal public and private coverage? Which are the consequences of mixed coverage on redistribution? To provide an answer to these questions the present work focuses on moral hazard only and considers heterogenous individuals: low- and high-revenue consumers. It is shown that, when moral hazard is sufficiently high, the rich buy more private coverage, and thus over-consume more than the poor. As a consequence, when the two firms play sequentially, the optimal public coverage is negative: health care consumption must be taxed to discourage private policy purchase.

Moreover, the present model shows how reverse redistribution in public health care financing can arise. Suppose that institutional and/or political constraints on the public policy exist such that the public insurer *cannot* internalize that consumers also buy the private policy and always supplies a positive public coverage. Moreover, suppose that the level of ex post moral hazard is sufficiently high. The result is that the rich *net contribution* to health care financing is lower than the poor one, where net contribution is the fiscal revenue raised from a group minus the health care subsidy paid to such a group.

The plan of the paper is the following. In section 2 consumers are identical. First a graphical representation of moral hazard and its effects on expected consumption is proposed (section 2.1). Second the consequences of moral hazard are analyzed when the public insurer is myopic and does not internalize the effect of private coverage on treatment consumption (section 2.2). Third, in sections 2.3 and 2.4, the equilibrium policies are derived when the public insurer and the private one move simultaneously (Nash equilibrium), and when the public insurer plays the role of the Stackelberg leader (sub-game perfect equilibrium) respectively. In section 3 consumers' heterogeneity is introduced: individuals differ in their wage rate and labor supply is endogenous. In section 3.3 the case for reverse redistribution when the public insurer is myopic is considered. Finally, in section 3.4 the equilibrium policies are derived when the public insurer plays the role of the Stackelberg leader. Section 4 concludes.

2 The model with identical consumers

In the following model a first part of individuals' health expenditure is covered by public insurance, a second part by private insurance, and the third part is out-of-pocket.

In this section consumers are identical and have mass 1. Their state-independent utility is a function of health, the benefits of the health care received, and the income available for spending on other goods after the cost of treatment has been deducted. In this section income W is exogenous. Consumers are ill with probability p. When ill, they are subject to a negative health shock whose monetary equivalent is \bar{h} . Health can be recovered according to a strictly concave function h(x) representing the monetary benefits from health care consumption, where

x denotes the quantity of treatment. h is increasing in x, and ranges from 0 to \bar{h} . The marginal productivity of x is decreasing and the third derivative of h is positive. The lower bound of x is zero and its upper bound is set at \bar{x} such that $h'(\bar{x}) = 0.^2$ The standard assumption is that $h(x) < \bar{h}$ for every possible level of treatment consumption. Nevertheless, in the paper I will assume that $h(\bar{x}) = \bar{h}$, that is the upper bound for treatment implies complete recovery. This allows to compare the first-best allocation (full-insurance with efficient consumption) to the allocation with full coverage and maximal overconsumption (full-insurance with the highest moral hazard level).

For simplicity, it is assumed that technology for medical treatment is linear and subject to constant returns to scale. Marginal cost is constant and normalized at one. Consumers directly purchase on the market the chosen quantity of treatment, which implies that the physician is acting as a perfect agent for his patients.

Using a strictly concave function $U(\cdot)$ to represent the risk-averse consumers' preferences, the expected utility without any insurance is:³

$$EU = pU \left[W - x - \bar{h} + h(x) \right] + (1 - p) U(W) \tag{1}$$

Henceforth aggregate consumption in ill and in healthy states is denoted as C_I and C_0 respectively. The indifference curves represent combinations of wealth in the two states of nature which yield constant expected utility. Indifference curves have slope $\frac{dC_o}{dC_H} = -\frac{1-p}{p} \frac{U'(C_0)}{U'(C_I)}$. From the consumer's budget constraint, whose slope is $-\frac{1-p}{p}$, expected aggregate consumption is $W - p \left[x + \bar{h} - h(x) \right]$. Let us define the net monetary loss due to illness as X, where $X \equiv x + \bar{h} - h(x)$.

When the consumer is not insured, he chooses his treatment consumption according to the first-order condition:

$$h'(x) = 1 (2)$$

Because in the previous expression the marginal cost and the marginal benefit of treatment are equalized, later on I will call x_{FB} the amount of treatment verifying equation (2). Such an amount is the efficient one, in fact, as I will show in few lines, it corresponds to the first-best consumption. Notice that there is no income effect in (2), treatment demand only depends on consumption price.

Before analyzing a standard insurance contract with co-payment, it is useful to see the first-best allocation of this simple model. First-best insurance can be implemented when the insurance firm perfectly observes the consumer's state of health, in this case it can offer two monetary transfers contingent upon disease: a lump-sum contract. The consumer receive T_I in the case of illness and T_0

² An upper bound on treatment can be justified by limits on care imposed either by insurers, the government, or providers. Also there may be levels of care beyond which health no longer improves. (Selden 1993)

³The same model is used in Barigozzi (2003) to analyze secondary prevention reimbursement. In that model the health recovery function $h(\cdot)$ depends both on treatment and secondary prevention.

when healthy, where $pT_I + (1-p)T_0 = 0$. The first-best program is:

$$\begin{cases}
\max_{T_{I}, T_{0}, x} EU = pU \left[W + T_{I} - x - \bar{h} + h(x) \right] + (1 - p) U(W + T_{0}) \\
s.t. : pT_{I} + (1 - p)T_{0} = 0
\end{cases}$$
(FB1)

Such a contract leads to full insurance $(C_I = C_0 = C^{FB})$. As is well known, in full insurance the indifference curves are tangent to the budget constraint. With first-best insurance treatment price is not distorted and consumers choose the efficient quantity of treatment x_{FB} . This implies that, in first-best, aggregate consumption is $C^{FB} = W - p \left[x_{FB} + \bar{h} - h \left(x_{FB} \right) \right] = W - p X_{FB}$.

In figure 1 the two axes respectively indicate aggregate consumption when the consumer is healthy (C_0) and when he is sick (C_I) . In the figure the no-insurance and the first-best allocations are shown. Notice that, in the figure, the net monetary loss $X_{FB} = x_{FB} + \bar{h} - h(x_{FB})$ can be directly read on the vertical axis.

Insert figure 1 about here

Let us assume, now, that the illness status is not perfectly observable either by the public or by the private insurers. As a consequence all insurers offer a contract where the indemnity is directly related to the health care costs. Notice that, to obtain reimbursement, consumers must generally show to the insurer a doctor's certification or a hospital/doctor's bill. As a consequence, it is reasonable to assume that health care consumption is ex-post verifiable such that non-linear contracts could be analyzed. Nevertheless, for simplicity, in the following I will refer to linear contracts.

2.1 With one coverage only: the second-best

To start with, let us consider the case where only the public insurer offers a contract to the consumers. The public contract is denoted as (T, α) , where T is the actuarially fair public premium $(T = p\alpha x)$ and α is a cost-sharing parameter. Hence, $(1 - \alpha)$ is consumers' out-of-pocket expense when they buy one unit of treatment. With the contract (T, α) , consumers' expected utility becomes:

$$EU = pU \left[W - T - (1 - \alpha) x - \bar{h} + h(x) \right] + (1 - p) U(W - T)$$
 (3)

When choosing treatment quantity x^* , consumers take the premium T and the cost-sharing parameter α as given, such that:

$$x^* = x(\alpha): \quad h'(x) = 1 - \alpha \tag{4}$$

When the cost-sharing parameter α is positive, it decreases the consumption price for treatment. This implies that $x^* > x_{FB}$: overconsumption of treatment arises. This is the problem of ex-post moral hazard in health insurance.⁴

⁴ A number of empirical studies have analyzed the impact of cost-sharing on the consumption of health care. Because insurance is thought to induce demand for health care by reducing its marginal price, the price elasticity of demand for care is directly relevant to the moral hazard effect. To date, the most important empirical study is The Rand Health Insurance Experiment which estimated the elasticity of demand at -0.2 (Manning *et al.* (1987))

Moreover, by differentiating (4) it can easily be checked that $\frac{\partial x}{\partial \alpha} = -\frac{1}{h''(x)} > 0.5$ Thus, the higher is insurance coverage and the higher is over-consumption.

With a slight abuse of language, later on I will often refer to $\frac{\partial x}{\partial \alpha}$ as the level of moral hazard induced by the insurance coverage α .

To optimally choose T and α , the public insurer takes into account the choice of treatment made by consumers and solves the following program:

$$\begin{cases} \max_{T,\alpha} \ EU = pU \left[W - T - (1 - \alpha)x - \bar{h} + h\left(x\right)\right] + (1 - p)U\left(W - T\right) \\ s.t. : T = p\alpha x \\ h'(x) = 1 - \alpha \end{cases}$$

Treatment demand does not depend either on revenue or on aggregate consumption in the illness status, then, by substituting the budget constraint into the public insurer's objective function, program P1 can be rewritten as:

$$\begin{cases}
\max_{\alpha} EU = pU \left[W - p\alpha x - (1 - \alpha) x - \bar{h} + h(x) \right] + (1 - p) U \left(W - p\alpha x \right) \\
s.t. : h'(x) = 1 - \alpha
\end{cases}$$
(P1)

From the first order condition with respect to α , an implicit expression for the cost-sharing parameter in second-best can be found:

$$\alpha^{SB} = \frac{(1-p)x \left[U'(C_I) - U'(C_0) \right]}{\frac{\partial x}{\partial \alpha} E \left[U'(C) \right]} \tag{5}$$

Where $E\left[U'(C)\right] \equiv pU'(C_I) + (1-p)\,U'(C_0)$ is expected marginal aggregate consumption.⁶

Definition 1 $\varepsilon_{x,\alpha} \equiv \frac{\partial x}{\partial \alpha} \frac{\alpha}{x} > 0$ is the coverage elasticity of treatment demand.

Definition 2
$$\pi(x) \equiv -x \frac{h'''(x)}{h''(x)} > 0.7$$

Lemma 1 (Concavity): a sufficient condition for the objective function in problem P1 to be concave in α is $\varepsilon_{x,\alpha} > \frac{1}{p} (\pi(x))^{-1}$.

Proof. See the appendix 5.1.

⁵See also the first lines of appendix 1.

⁶ Notice that, because of moral-hazard, neither $\alpha = 0$ nor $\alpha = 1$ are possible solutions for equation (5). In fact for $\alpha=0$ it is $C_I=W-x_{FB}-\bar{h}+h$ $(x_{FB})=W-X_{FB}$ and $C_0=W$, such that $C_0>C_I$. While for $\alpha=1$ $C_I=W-T-\bar{h}+h$ $(\bar{x})=W-p\bar{x}$ and $C_0=W-p\bar{x}$ such that $C_I=C_0=C^{FI}$, where FI stands for full-insurance.

The function $\pi(x)\equiv -x\frac{h'''(x)}{h''(x)}$ recalls the index of relative prudence for the utility functions. The geographic interpretation is taken of the presence of the property in the second of the state of the property in the second of the state of the property is the second of the state of the property in the second of the state of the property is the second of the state of the state of the second of the state of the sta

tions. The economic interpretation in term of the recovery function h(x) is difficult to establish.

Lemma 2 (Second-best): when only one firm provides coverage, the second-best allocation is obtained. The second-best coverage α^{SB} is positive and lower than one. Moreover, α^{SB} is higher the lower is moral-hazard, and the higher is consumer's risk aversion.

Proof. In general no over-insurance $(\alpha > 1)$ can arise because for $x > \bar{x}$ the marginal benefit from treatment becomes negative, then $C_0 \ge C_I$ and $U'(C_I) - U'(C_0) \ge 0$ holds. The difference between the two marginal utilities is higher the higher is risk aversion. Moreover, $\frac{\partial x}{\partial \alpha} > 0$, such that the cost-sharing parameter α is positive.

Notice that the sufficient condition in lemma 1 implies that the problem P1 is well-behaved when moral hazard is sufficiently high.

Now let us examine the consequence of moral hazard on consumers' expected aggregate consumption.

Remark 1 Under moral hazard ex-post, the insurance coverage reduces consumers' expected aggregate consumption.

Proof. Under the contract (T,α) , consumers' expected aggregate consumption becomes $W-p\left[x^*+\bar{h}-h\left(x^*\right)\right]=W-pX^*$. Whereas, without any insurance coverage, expected aggregate consumption is $W-pX_{FB}$. The function $h(\cdot)$ is concave and $x^*>x_{FB}$, thus $X^*=x^*+\bar{h}-h\left(x^*\right)>X_{FB}=x_{FB}+\bar{h}-h\left(x_{FB}\right)$ and $W-pX^*< W-pX_{FB}$.

Remark 1 implies that the consumers' budget constraint shifts down when the insurance coverage is purchased. Figure 1 shows the new budget constraint and the consumers' allocation (the second-best) under the contract (T, α) .

The following equation, directly coming from (5), can be interpreted in term of the trade-off between risk-spreading and efficiency:

$$\varepsilon_{x,\alpha^*} = \frac{(1-p) [U'(C_I) - U'(C_0)]}{E [U'(C)]}$$
(6)

The consumer, moving to the left on his budget constraint, reaches partial insurance and his utility increases. On the other hand, the coverage α leads to over-consumption: aggregate consumption decreases and the budget constraint moves down; as a result, consumers' utility falls. The optimal cost-sharing parameter α is such that the marginal benefit (the right hand side of (6)) and the marginal cost of insurance coverage (the left hand side of (6)) are equalized. Obviously, in equilibrium the consumers' utility is lower than in first-best, but is higher than in the absence of insurance.

It is now interesting to compare consumers' expected utility with no-insurance $(\alpha=0)$ and in the full-coverage case $(\alpha=1)$. In fact, if moral hazard is sufficiently high (in other words \bar{X} is sufficiently larger than X_{FB}), and/or the consumer's risk aversion is sufficiently low, consumers prefer no-insurance to full-coverage as in figure 2. In other words, the cost of moral hazard in terms of the expected aggregate consumption fall completely overcomes the benefit from insurance.

Insert figure 2 about here

Definition 3 c(L, U) is the certainty equivalent of lottery L given utility $U(\cdot)$, where lottery L represents the no-insurance case and is shown in figure 3.

Remark 2 Given the level of moral hazard, there is a $U(\cdot)$ such that $c(L, U) > W - p\bar{X}$ always holds. Alternately, given the utility function $U(\cdot)$, $c(L, U) > W - p\bar{X}$ holds if moral hazard is sufficiently high.

Proof. In the full-insurance case $\alpha=1$ and $x=\bar{x}$ such that $T=p\bar{x}$. Aggregate consumption in the two states of nature becomes $C_I=C_0=C^{FI}=W-p\bar{x}$, where FI stands for full-insurance. Consumers' utility is $U(W-p\bar{x})=U(W-p\bar{X})$. On the contrary, with no-insurance consumers face the lottery L and expected utility is given by $pU\left[W-x-\bar{h}+h\left(x\right)\right]+(1-p)U\left(W\right)$. Consumers prefer no-insurance to full-coverage if:

$$pU\left[W-x-\bar{h}+h\left(x\right)\right]+\left(1-p\right)U\left(W\right)>U(W-p\bar{X})$$

which is equivalent to write:

$$c(L, U) > W - p\bar{X}$$

and which means that consumers prefer the lottery L to the certain amount $W-p\bar{X}$. Recalling that the lower is risk aversion and the higher is c(L,U), whereas the higher is moral hazard and the lower is $U(W-p\bar{X})$, remark 2 can be established.

Some comparative statics concerning the cost-sharing parameter will be particularly useful in section 3.

Remark 3 (Insurance coverage as a normal good) $U'''(\cdot) < 0$ is a sufficient condition for the insurance coverage to be a normal good. Whereas, if $U'''(\cdot) > 0$, a necessary condition is:

C.1:
$$\varepsilon_{x,\alpha} > \frac{(1-p)[U''(C_I) - U''(C_0)]}{E[U''(C)]}$$

If $U'''(\cdot) > 0$ and the opposite of C.1 holds, than insurance coverage is an inferior good.

Proof. See the appendix 5.2.

The standard assumption in Decision Theory is that $U'''(\cdot) > 0$. Without moral hazard, when marginal utility is convex, the higher is consumers' revenue and the lower are risk-aversion and the demand for insurance. In fact, marginal utility from increasing aggregate consumption in the "bad" state of nature is higher the lower is revenue. For this reason insurance is generally considered an "inferior good". On the contrary, concerning supplementary insurance, as was mentioned in the introduction empirical evidence shows that the rich buy

more private coverage than the poor. The previous remark explains why. When moral hazard is sufficiently high, insurance becomes a normal good. In fact, an high level of moral hazard implies that an increase in coverage leads to a large increase in premium. The premium is paid in both states of nature and, when it is high, it brings an important fall in expected aggregate consumption. In such a case, the marginal cost from decreasing aggregate consumption in both states of nature is greater the lower is revenue.

On the contrary, when $U'''(\cdot) < 0$, marginal utility is concave such that the higher is consumers' revenue and the higher are risk-aversion and the demand for insurance. Thus, whatever the level of moral hazard, the rich buy more insurance coverage than the poor.

Later on I will consider the standard case $U'''(\cdot) > 0$.

2.2 Public and private coverage when the public insurer is myopic

Suppose that, in a second stage, private firms offer a contracts (P, β) where P is the premium and β is the cost-sharing parameter. I assume that the private market is competitive so that insurance firms make zero profit and the premium P is actuarially fair. Later on, for the sake of exposition, I will refer to the private insurer as the representative firm in the insurance market.

To start with, consider the case where the public insurer is myopic, that is it does not anticipate that the consumer will buy a private coverage. The public insurer's myopia can be motivated by several political or institutional constraints which cannot be internalized in this simple model but seem important in reality. For example, as I will show in section 3.4, when the public insurer moves the first, it would be optimal to impose a negative public coverage (to tax health care consumption). Anyway, in the real world, it would be really hard for the government to obtain the political agreement to implement such a policy.

With mixed coverage, consumers' expected utility becomes:

$$pU[W-T-P-(1-\alpha-\beta)x-\bar{h}+h(x)]+(1-p)U(W-T-P)$$

Now, the purchased quantity of treatment x^{**} is determined by:

$$x^{**} = x(\alpha + \beta): \quad h'(x) = 1 - \alpha - \beta$$
 (7)

When the public insurer is myopic, it solves problem (P1) in the previous section. Whereas the private insurer always takes both T and α as given. In particular, in the case the public insurer is myopic and also in the case it acts strategically (both when it has the first mover's advantage and when the two firms play simultaneously), the private firm always solves problem (P2) below.

$$\begin{cases} \max_{P,\beta} U\left[W - T - P - (1 - \alpha - \beta) x - \bar{h} + h\left(x\right)\right] + (1 - p) U\left(W - T - P\right) \\ s.t. : P = p\beta x \\ h'(x) = 1 - \alpha - \beta \end{cases}$$
(P2)

By substituting the premium P in the objective function and rearranging the first-order condition with respect to β we find:

$$pxU'(C_I) - p\left(x + \beta \frac{\partial x}{\partial \beta}\right) E\left[U'(C)\right] = 0$$
 (8)

where x, C_I and C_0 depend, now, on the mixed coverage. Rearranging (8) we can calculate the derivative of the consumer's expected utility with respect to β when $\beta = 0$:

$$\left. \frac{\partial EU}{\partial \beta} \right|_{\beta=0} = p \left(1 - p \right) x \left[U'(C_I) - U'(C_0) \right] > 0. \tag{9}$$

Remark 4 Given a level of coverage, consumers are better off if they can buy some more coverage from another firm.

This shows that, from the consumer's point of view, once the public contract (α, T) is established, a positive private coverage is welfare-improving. A new contract, which brings the consumer into the shadow area of figure 2, increases his expected utility.

As will be shown in sections 2.3, a mixed coverage with α and β non negative is inefficient. Nevertheless, remark (4) holds because in program (P2), the public premium T is taken as given. In particular, the private insurer does not internalize that an increase in β makes treatment demand increase which, in tour, makes the public premium T raise. Thus, aggregate consumption decreases in both states of nature. As a result, too much coverage is offered by the private firm and a negative externality on the public insurer's contract is produced. Later on I will call it premium externality.⁸

Solving (8) for β we find the following expression (equivalent to 5) for the private coverage:

$$\beta = \frac{(1-p)x \left[U'(C_I) - U'(C_0)\right]}{\frac{\partial x}{\partial \beta} E\left[U'(C)\right]} \tag{11}$$

Reasoning as in the previous section, private coverage is positive and the following remark can be established:

Remark 5 When the public insurer is myopic and the private insurer also provides coverage, $0 < \alpha^{SB} < \alpha^{SB} + \beta < 1$ holds. Moreover, $\alpha^{SB} + \beta$ is higher the lower is moral-hazard, and the higher is consumer's risk aversion.

$$pxU'(C_I) - p\left(x + \beta \frac{\partial x}{\partial \beta} + \alpha \frac{\partial x}{\partial \beta}\right) E\left[U'(C)\right] = 0$$
(10)

Given that $\frac{\partial x}{\partial \beta} = \frac{\partial x}{\partial \alpha}$, from (10), setting $\beta = 0$ we find an expression equivalent to the first-order condition of problem (P1). Thus, $\frac{\partial EU}{\partial \beta}\Big|_{\beta=0} = 0$ is obtained

⁸Notice that, if the premium externality is internalized, first-order condition (8) becomes:

Proof. The proof comes directly from the myopia of the public insurer, from lemma 2 and from remark 4. \blacksquare

With the private coverage β , the marginal cost of treatment decreases, it follows that $x^{**} > x^*$: over-consumption increases and the consumers' budget constraint shifts down even more.

When the public insurer is myopic, an important point concerns the externality inflicted on the public insurer by the private coverage: later on I will call it coverage externality to distinguish it from the premium externality. In its program (P1) the public insurer does not anticipate the effects of the private coverage on consumers' choice. In particular the premium T is calculated upon x^* while, under mixed coverage, the expected consumption is $p\alpha x^{**} > T = p\alpha x^*$. Thus the public premium T does not pay the public insurer for the expected cost of treatment: the public insurer makes negative profits. In particular the public insurer faces a budget deficit equal to $p\alpha (x^{**} - x^*)$. Notice that $C_0 = W - T - P$ and $C_I = W - T - P - (1 - \alpha - \beta) x^{**} - \bar{h} + h(x^{**})$ where $T = p\alpha x^*$ and $P = p\beta x^{**}$. As a result consumers' expected aggregate consumption with mixed coverage is $W - pX^{**} + p\alpha (x^{**} - x^*)$ instead of $W - pX^{**}$, and the budget constraint moves down less than it should.

Remark 6 When the public firm is myopic, consumers' expected aggregate consumption increases of the amount $p\alpha(x^{**}-x^*)$. Such an amount corresponds to a public budget deficit.

The previous environment could describe some mixed insurance schemes implemented in the real world, the French system being a prime example⁹, together with Medicare and Medigap coverage in the US. In these mixed insurance schemes all consumers, those who buy the private coverage and those who do not, receive the same public coverage $0 < \alpha < 1$.

In the real world full-coverage $(\beta=1-\alpha)$ is frequent (third payer principle): access to care is completely free for consumers who choose the maximum amount of treatment \bar{x} . Notice that, under the assumption $h(\bar{x}) = \bar{h}$, equation (11) is never satisfied for $\beta=1-\alpha$. Free access to care can arise only if complete recovery is never reached and $C_I < C_0$ for every treatment consumption level. In this case it is possible that $\beta=1-\alpha$ verifies (11). Suppose for a moment that $h(\bar{x}) < \bar{h}$ and $C_I < C_0$ always holds, suppose also that $\beta=1-\alpha$ is the solution of problem (P2). Then, private firms set the premium $P=p(1-\alpha)\bar{x}$, and the public insurer's deficit reaches its maximum amount: $p\alpha(\bar{x}-x^*)$.

Let us assume that the scenario with a myopic public insurer depicts mixed health insurance schemes as their are sometimes available in the real world. The analysis in this section shows that the problem with supplementary insurance is not just that it leads to more overconsumption of care. More important is the coverage externality it can raise with respect to the public insurer and which makes consumers better off (at least in the short run). If the public contract

⁹There has always been a great role for the "ticket modérateur" $(1 - \alpha)$ throughout the history of the French health insurance scheme. However, 83% of the population have private insurance that pays all or part of patients' share of the costs, thus lessening its impact.

is not accurately modified, the introduction of supplementary private coverage leads to public deficit, a problem about which the governments are extremely concerned and which, paradoxically, motivated the introduction of a private policy. In fact, in the last years, fiscal pressure led many governments to reduce public coverage such that consumers' out-of-pockets expenses for health care increased. In many countries private supplementary coverage is now considered a valuable instrument to smooth consumption in different health status.

2.3 Simultaneous game

By showing a private insurer's program similar to P2 in which they added the condition for the balance of the public insurer's budget, Blomqvist and Johansson (1997, page 512) say that "mixed equilibrium leads to lower welfare than the second-best equilibrium". Thus, they refer to the game where the public and the private insurer play simultaneously; anyway they do not solve the model and the inefficiency of the mixed coverage is not analyzed in detail. I propose to do it in this section.

As it was clarified before, consumers' and private firms programs are not affected by the way the public and the private insurer compete. Thus, (7) always describes consumers' choice. Assuming that a large number of competitive private firms and the public insurer simultaneously choose the premium and the cost-sharing parameter, the public insurer solves the following program:

cost-sharing parameter, the public insurer solves the following program:
$$\begin{cases} \max_{T,\alpha} \left[U\left(W - T - P - (1 - \alpha - \beta)x\right) - \bar{h} + h\left(x\right) \right] + (1 - p)U\left(W - T - P\right) \\ s.t. : T = p\alpha x \\ h'(x) = 1 - \alpha - \beta \end{cases}$$
 (P3)

Whereas the private firms still solve Programs (P2).

We saw that, under the assumption $h(\bar{x}) = \bar{h}$, moral hazard implies that full coverage is never an equilibrium and $\alpha + \beta < 1$ necessarily holds. Using the terminology of Industrial Organization, we expect that private and public coverage are *strategic substitutes*: $\frac{\partial^2 EU}{\partial \alpha \partial \beta} < 0$. That is, when α (respectively β) increases, private coverage (respectively public coverage) becomes less attractive for consumers.

Remark 7 When the condition in lemma 1 holds, $\varepsilon_{x,\alpha} > \frac{1}{p}$ is a sufficient condition for the public and the private coverage to be strategic substitutes.

Proof. See the appendix 5.3.

Notice that when $\pi(x)$ is lower than one, the condition in remark 7 implies the condition in lemma 1, otherwise the condition in lemma 1 is sufficient both for concavity and strategic substitutability between public and private coverage.¹⁰

¹⁰ For the logaritmic function $\pi(x)$ is equal to 1 and the two conditions are equivalent.

From remark 4 we know that, given one coverage, expected utility increases when another coverage is added. Thus, in the symmetric Nash equilibrium (α^N, β^N) , both private and public coverage are positive. All the considerations made before about the optimal coverage still hold such that α^N and β^N are lower than one. Moreover, given that the two coverages are strategic substitutes, $\alpha^N = \beta^N < \alpha^{SB}$ holds.

From the first-order conditions of programs (P2) and (P3) we find:

FOC
$$(\alpha)$$
 : $U'(C_I)x = \left(x + \alpha \frac{\partial x}{\partial \alpha}\right) E\left[U'(C)\right]$ (12)

FOC
$$(\beta)$$
 : $U'(C_I)x = \left(x + \beta \frac{\partial x}{\partial \beta}\right) E\left[U'(C)\right]$ (13)

where the left-hand sides of (12) and (13) represent marginal benefit and the right-hand sides marginal cost from an increase in coverage. In fact, while a higher coverage leads to more treatment consumption and more recovery in the illness status (left-hand sides), it also leads to less aggregated consumption in both states of nature because the insurance premium increases (right-hand sides).

First-order conditions (12) and (13) show that here two premium externalities arise: the public firm does not take into account that α also affects the premium of the private contract through treatment consumption, while the private firm does not take into account that β also affects the premium of the public contract. When we internalize the premium externalities, first-order conditions become:

$$FOC^*(\alpha) : U'(C_I)x = \left(x + \alpha \frac{\partial x}{\partial \alpha}\right) E\left[U'(C)\right] + \beta \frac{\partial x}{\partial \alpha} E\left[U'(C)\right] \quad (14)$$

FOC*
$$(\beta)$$
 : $U'(C_I)x = \left(x + \beta \frac{\partial x}{\partial \beta}\right) E\left[U'(C)\right] + \alpha \frac{\partial x}{\partial \beta} E\left[U'(C)\right]$ (15)

Marginal costs in (12) and (13) are lower than in (14) and (15), showing that the two firms under-estimate the effect of their strategies on expected utility. Thus, aggregate coverage $(\alpha^N + \beta^N)$ is higher than the second-best coverage α^{SB} .

Proposition 1 When consumers are homogeneous and the public and the private firms simultaneously choose insurance coverage, $0 < \alpha^N = \beta^N < \alpha^{SB}$ and $\alpha^N + \beta^N > \alpha^{SB}$: consumers are over-insured.

Proof. The proof follows from all the previous discussion. ■ We retrieve here the standard inefficiency in Nash equilibria.

2.4 Sequential game

It is plausible to assume that the public insurer can credibly commit to ignore whatever strategy of the private one. Then, analyzing the sequential game between the two firms, we can reasonably attribute to the public insurer the first-mover advantage.

The timing of the game is the following: in $stage\ 1$ the public insurer chooses its policy (T,α) without observing either consumers' demand for treatment or private coverage. The public insurer anticipates the effect of its policies both on the insurance market and on consumers' behavior. In $stage\ 2$ the competitive insurance industry sells contracts (P,β) to consumers. Profits are zero such that the premium P is fair. In this stage, (T,α) are taken as given and consumers' behavior is correctly anticipated. In $stage\ 3$ consumers choose treatment quantity given (T,P,α,β) . The equilibrium is assumed to be sub-game perfect, so we solve by backward induction.

Proposition 2 When consumers are homogeneous and the public firm has the first-mover's advantage, public coverage is set at zero. The private coverage corresponds to the second-best coverage.

Proof. See the appendix 5.4.

The intuition for the previous proposition is the following. How it was emphasized by remark (4), whatever is the timing of the game, the premium externality arises because the private firm takes (T, α) as given. Thus, even if the public insurer correctly anticipates consumers' behavior, when a positive public coverage is offered, the premium externality always leads to over-insurance with respect to the second-best. The second-best allocation can be obtained only if the public coverage is zero. In other words, the public insurer anticipates that the private firm reaction function is given by (13); with $\alpha = 0$ the premium externality is completly internalized and (13) and (15) are equivalent.

3 Consumers' heterogeneity

To investigate the redistributive implications of supplementary insurance under moral hazard, I introduce here consumer's heterogeneity with respect to the wage rates. Consumers are characterized by two different productivity levels and their expected utility now is:

$$pU\left[w_{i}l_{i}-x_{i}-\bar{h}+h\left(x_{i}\right)-v(l_{i})\right]+\left(1-p\right)U\left[w_{i}l_{i}-v(l_{i})\right]$$

where i = L, H and $w_H > w_L$ are the wage rates. The proportion of high- and low-income individuals in the economy is respectively λ_H and $\lambda_L = 1 - \lambda_H$. The function $v(\cdot)$ represents disutility from labor supply l_i and is increasing and strictly convex. Given that no adverse selection is considered, to simplify the notation high and low income group are characterized by the same risk of illness p. Moreover, when they are ill, they suffer the same exogenous monetary loss \bar{h} and they benefit from health care consumption according to the same function $h(x_i)$.

The public insurer does not observe either consumers' health status and wage rates, or individual demands for aggregated consumption, leisure or insurance. Income $w_i l_i$, preferences, and the distribution of individuals by type i are

observable. The public insurer finances the uniform (linear) subsidy α with a linear tax on income. Thus the public insurer's instruments are (t, G, α) , where t is the linear tax and G is a lump sum transfer. The public insurer maximizes an utilitarian social welfare function and wants to redistribute from high- to low-types. As before the competitive insurance industry sells private contracts (P_i, β_i) to consumers. The private insurers do not observe consumers' health status. Profits are zero such that private premiums are fair $(P_i = p\beta_i x_i)$.

Given (t,G,α,β_i,P_i) , consumers maximize their utility with respect to labor and treatment:

$$\max_{x_{i}, l_{i}} pU \left[(1 - t) w_{i} l_{i} + G - P_{i} - (1 - \alpha - \beta_{i}) x_{i} - \bar{h} + h (x_{i}) - v(l_{i}) \right]$$

$$+ (1 - p) U \left[(1 - t) w_{i} l_{i} + G - P_{i} - v(L_{i}) \right]$$

From consumers' first-order conditions, labor supplies and treatment demand respectively verify:

$$l_i^I = l_i^0 = l_i^* (w_i, t) : (1 - t) w_i = v'(l_i)$$

$$x_i^{**} = x_i (\alpha + \beta_i) : h'(x_i) = 1 - \alpha - \beta_i$$
(16)

Labor supply is the same in both health status and, obviously, is negatively affected by the tax t $(\frac{\partial l_i}{\partial t} < 0)$. Moreover, more productive consumers supply

affected by the tax t $\left(\frac{\partial l_i}{\partial t} < 0\right)$. Moreover, more productive consumers supply more labor $(l_H > l_L)$ and have a higher post-tax revenue: $W_H \equiv (1-t) \, w_H l_H > W_L \equiv (1-t) \, w_L l_L$. As before, there are no income effects in the demand for treatment, as a consequence, if consumers are not insured or if they have the same private coverage, both types choose the same quantity of treatment.¹¹

As in the previous section let us consider the first-best allocation of the model. When the public insurer observes both the consumers' type and the health status, he solves the following problem:

$$\begin{cases} \max_{T_i^I, T_i^0, l_i, x} \sum_{i} \lambda_i \left\{ pU \left[w_i l_i + T_i^I - x_i - \bar{h} + h \left(x_i \right) - v(l_i) \right] \right\} \\ + (1 - p) U \left[w_i l_i + T_i^0 - v(l_i) \right] \\ s.t. : \quad p \sum_{i} \lambda_i T_i^I + (1 - p) \sum_{i} \lambda_i T_i^0 = 0 \end{cases}$$

Obviously there is no role for the private market because the first-best allocation leads to full insurance: $C_i^I = C_i^0$ for i = L, H. Moreover, $0 > T_L^0 > T_H^0$ and $T_L^I > T_H^I > 0$, that is, the high type consumers pay a higher premium in good health and receive a lower transfer when ill. As without insurance, labor supply and treatment quantity are not distorted: l_i^{FB} is such that $w_i = v'(l_i)$ for i = L, H, and x^{FB} is such that 1 = h'(x). Notice that, because $\frac{\partial}{\partial l_i} \left[w_i l_i - v(l_i) \right] > 0$, in the no-insurance case $C_H^0 > C_L^0$ and $C_H^I > C_L^I$, for i = L, H. The no-insurance and the utilitarian first-best allocations are represented in figure 4.

Insert figure 4 about here

¹¹Income effects in treatment demand would reinforce the results. In fact, we are interested in the case where coverage is a normal good: the high income group buys more coverage and consumes more treatment.

Notice that, if the low-income group and/or the wage difference $(w_H - w_L)$ are sufficiently high, or if the risk aversion is sufficiently low, the high-income group is better off with the no insurance allocation than with the utilitarian first best one.

With the public insurer only: the second best 3.1

When only the public firm provides coverage, the public insurer solves the following problem:

wing problem:
$$\begin{cases}
\max_{t,G,\alpha} \sum_{i} \lambda_{i} \left\{ pU \left[(1-t) w_{i} l_{i} + G - (1-\alpha) x - \bar{h} + h (x) - v(l_{i}) \right] \right\} \\
+ (1-p) U \left[(1-t) w_{i} l_{i} + G - v(L_{i}) \right]
\end{cases}$$

$$s.t.: t \sum_{i} \lambda_{i} w_{i} l_{i} - G - p\alpha x = 0 \qquad (\delta)$$

$$h'(x) = 1 - \alpha$$
(P4)

where δ is the Lagrangian multiplier for the budget constraint.

Notice that, the public coverage being uniform, both income groups consume the same treatment quantity.

From first-order conditions with respect to G and α :

$$\alpha^{SB} = \frac{(1-p)x\sum_{i}\lambda_{i}\left[U'(C_{i}^{I}) - U'(C_{i}^{0})\right]}{\frac{\partial x}{\partial \Omega}\sum_{i}\lambda_{i}E\left[U'_{i}(C)\right]}$$

The optimal uniform cost-sharing parameter α^{SB} depends on the average difference between marginal utilities. All the considerations on the parameter α made in lemma 2 also hold with heterogenous consumers and public coverage only.

3.2Stage 2: the private insurance market

Given (t, G, α) and anticipating the consumers' choice, private insurers solve the following program:

ollowing program:
$$\begin{cases}
\max_{\beta_{i}, P_{i}} pU \left[(1 - t) w_{i} l_{i} + G - P_{i} - (1 - \alpha - \beta_{i}) x_{i} - \bar{h} + h (x_{i}) - v(l_{i}) \right] \\
+ (1 - p) U \left[(1 - t) w_{i} l_{i} + G - P_{i} - v(L_{i}) \right] \\
s.t.: P_{i} = p\beta_{i} x_{i} \\
h'(x_{i}) = 1 - \alpha - \beta_{i}
\end{cases}$$
(P5)

Remark 4 in section 2.2 still holds: consumers always choose a private coverage. Substituting P_i in the objective function of P5 and calculating the first-order condition with respect to β_i , we find again that private coverage verifies:

$$\beta_{i} = \frac{(1-p)x_{i} \left[U'(C_{i}^{I}) - U'(C_{i}^{0}) \right]}{\frac{\partial x_{i}}{\partial \beta_{i}} E\left[U'(C_{i}) \right]}$$
(18)

Corollary 1 directly follows from remarks 3 and 4.

Corollary 1 Assume that $U'''(\cdot) > 0$. When moral hazard is sufficiently high such that C.1 holds, the high-income group buys more private coverage than the low-income one $(\beta_H > \beta_L)$. When moral hazard is low such that C.1 is not satisfied, the opposite holds $(\beta_L > \beta_H)$.

Empirical evidence shows that moral hazard is relatively higher in the case of ambulatory care and specialist services. The previous corollary suggests that the rich are likely to buy more supplementary coverage for such services than the poor. This is in line with Doorslaer *et al.* (2000) who find a pro-rich bias in the use of specialist services.

3.3 Public and private coverage when the public insurer is myopic: reverse redistribution

As in the subsection 2.2 let us consider the consequences of moral hazard when the public insurer is myopic, that is when it does not anticipate that consumers also purchase a private coverage. The public insurer's budget constraint is as in program (P4): $t \sum_i \lambda_i w_i l_i - G - p \alpha x^* = 0$ where $x^* = x(\alpha)$.

Remark 8 Under condition C.1, when the public firm is myopic and the private firm also provides coverage, $0 < \alpha^{SB} < \alpha^{SB} + \beta_i < 1$ holds, with $\beta_H > \beta_L$. Thus $x_i^{**} = x \left(\alpha + \beta_i \right)$ with $x_H^{**} > x_L^{**} > x^*$.

Let us consider again the coverage externality inflicted on the myopic public firm. The tax t is not high enough to cover health care cost: the public firm makes negative profit. In particular the public deficit is now equal to $p\alpha \left[\lambda_H \left(x_H^{**} - x^*\right) + \lambda_L \left(x_L^{**} - x^*\right)\right]$. Notice that reverse redistribution arises if:

$$tw_H l_H - p\alpha x_H^{**} < tw_L l_L - p\alpha x_L^{**} \tag{19}$$

where $tw_i l_i - p\alpha x_i^{**}$ is one group's net contribution to health care financing, that is the fiscal revenue raised from that group minus the effective health care subsidy $p\alpha x_i^{**}$ paid to such a group. Reverse redistribution arises when high types' net contribution is lower than low types' one. Rearranging (19): $t(w_H l_H - w_L l_L) < p\alpha (x_H^{**} - x_L^{**})$. Thus the higher is moral hazard and/or the lower is the wage rate difference and the more likely is reverse redistribution. Notice that this analysis does not consider income effects in the demand for treatment. Income effects would increase the difference $(x_H^{**} - x_L^{**})$ and make reverse redistribution even more likely.

Some recent works present supplementary coverage as the source of the increase in rich people's medical expenses and the cause of serious inequity in the delivery of medical care (Doorslaer *et al.* 2000 and Henriet and Rochet 1998)¹³.

¹²Obviously the public deficit has to be financed in the subsequent periods. If we assume that public deficit will be covered with a lump sum tax or that consumers live only one period, reverse redistribution is not affected by future taxation.

¹³Doorslaer *et al.* (2000), page 572, write: "higher income groups may have better or quicker access to certain services because they are more likely to have supplementary private insurance cover, as in Finland, Sweden, the UK and in the US for Medicare patients".

As I said before, this seems to be true in particular for specialist services whose demand is more elastic with respect to coverage and is characterized by higher income effects. Recall that the present model does not take into account adverse selection. Nevertheless, as was mentioned in the introduction, it has been shown that with both adverse selection and moral hazard the public insurance may want to set either a tax or a subsidy on health care expenses (Petretto 1999, Boadway et al. 2002, 2004). In the real world mixed health insurance schemes are characterized by a positive public insurance coverage. From the literature on social insurance and redistribution we know that a positive public coverage is welfare improving if the negative correlation between wage rates and morbidity is sufficiently high. When such a negative correlation is low and considering health services for which moral hazard is high, as shown in this section, reverse redistribution really becomes an issue.

Let us consider expected aggregate consumption. $C_i^0 = (1-t) w_i l_i + G - P_i - v(l_i)$ and $C_i^I = (1-t) w_i l_i + G - P_i - v(l_i) - (1-\alpha-\beta) x_i^{**} - \bar{h} + h(x_i^{**})$ where $G = tE(wl) - p\alpha x^*$ and $P_i = p\beta_i x_i^{**}$. Expected consumption with mixed coverage and a myopic insurer is $(1-t) w_i l_i + tE(wl) - v(l_i) - pX_i^{**} + p\alpha (x_i^{**} - x^*)$ instead of $(1-t) w_i l_i + tE(wl) - v(l_i) - pX_i^{**}$ and, again, the budget constraint moves down less than it should for both income groups. Anyway the coverage externality imposed by the high-income group is higher than that imposed by the low-income one.

Remark 9 Under condition C.1, the coverage externality imposed by each income group on the myopic public insurer is: $p\alpha\left(x_i^{**}-x^*\right)$, where $p\alpha\left(x_H^{**}-x^*\right) > p\alpha\left(x_L^{**}-x^*\right)$. Reverse redistribution $(tw_Hl_H-p\alpha x_H^{**} < tw_Ll_L-p\alpha x_L^{**})$ can arise if moral hazard is sufficiently high and/or the wage rate difference is sufficiently low.

3.4 Sequential game

In the case of heterogenous consumers, the simultaneous game between the public and the private firm is no more interesting. In fact here there is no symmetry between the two firms. On one side public coverage is uniform while the private one is not. On the other side, public coverage is financed through linear taxation, while the private one is financed by a type-dependent premium.

Thus, I only consider the game where the private firm has the first-mover advantage and correctly anticipates the second stage in which consumers buy the private coverage.

Proposition 3 When consumers are heterogeneous, condition C.1 holds, and the public insurer has the first-mover's advantage:

- (i) the public coverage is negative,
- (ii) the high-income group purchases more private coverage than the low-income one; both groups are under-insured with respect to the second-best: $\alpha + \beta_i < \alpha^{SB}$.

Proof. (i) See the appendix 5.5.

(ii) From first-order condition (18) and corollario 1 we know that $\beta_H > \beta_L > 0$. As is shown in the appendix 5.5, public coverage leads to less than complete crowding-out of private insurance $\left(-1 < \frac{d\beta_i}{d\alpha} < 0\right)$. Concerning aggregate coverage, this implies that $\frac{\partial(\alpha+\beta_i)}{\partial\alpha} = 1 + \frac{d\beta_i}{d\alpha} > 0$. Thus, even if a reduction in public coverage makes private one increase, aggregate coverage always decreases. The previous considerations imply that each consumers' type is less insured than in the second-best.

The previous result is not surprising. The aim of the public insurer is to redistribute from high- to low-income group and insurance coverage is provided in the private market as well. Moreover, public coverage is constrained to be uniform whereas private coverage is type-dependent, this implies that the latter is a more efficient instrument to smooth consumption. We assumed that moral hazard is sufficiently high to make high-income group buy more coverage. As a result, high-revenue consumers are better insured and purchase more treatment. A uniform positive public coverage would favor the high-income group more than low-income one and reverse redistribution could arise. By taxing health care expenses, on the contrary, the public insurer indirectly taxes private coverage purchase and increases the level of redistribution. In fact, tax revenue is now given by the sum of income and health care taxation and the following inequality is trivially verified: $tw_H l_H - p\alpha x_H^{**} > tw_L l_L - p\alpha x_L^{**}$.

4 Concluding remarks

The present paper investigates the topping-up scheme in health insurance when both the public and the private firms use linear contracts. The insurance relationship is characterized by ex-post moral-hazard: the insurance coverage induces overconsumption of care. Taking a normative approach, in the first part of the paper the optimal public coverage is derived when consumers are homogeneous and, in the second part, when they differ in their wage rate. In the case of homogenous consumers, when the firms play simultaneously, both coverages are positive and consumers are over-insured; whereas, when the firms play sequentially, the public insurer provides zero coverage and the second-best allocation is implemented. In the case of heterogeneous consumers, it is shown that, when moral hazard is sufficiently high, the rich buy more private coverage, and thus induce more over-consumption of care, than the poor. As a consequence, when the two firms play sequentially, the optimal public coverage is negative: health care consumption must be taxed to discourage private policy purchase. As a result, consumers are under-insured.

The paper also shows how reverse redistribution in public health care financing can arise. Suppose that (i) the negative correlation between mortality and wage rate is not high enough to justify a positive public coverage, (ii) institutional and/or political constraints on the public policy exist such that the public firm cannot provide a negative coverage and (iii) the level of ex post moral hazard is sufficiently high. Then, the rich net contribution to health care financing

(the fiscal revenue raised from the rich minus the health care subsidy paid to them) is lower than the poor one. Unfortunately this scenario could describe some real situations in countries like France and the US for Medicare patients.

Some authors have suggested different ways to make the rich pay for their overconsumption of care. In particular Henriet and Rochet (1998) propose to apply an income-related deductible to deal with the overly generous coverage of the well-off. Whereas Pauly (2000), referring to Medicare, more radically says that the public insurance program should be substituted by a voucher for all beneficiaries for paying non-governmental insurers. The US is already partially moving in this direction: some Medicare subscribers can ask for the voucher and use it to buy an HMO plan (this option is called Medicare+Choice). The Medicare HMO plan is able to avoid the inefficiency associated with the supplementation externality of Medigap because it provides all coverage through a single plan and discourages supplementation. Moreover, to deal with the income effect, Pauly suggests making the size of both the voucher amounts and the minimum covered benefit decrease with income. This would allow a reduction in coverage and moral hazard-related use of care for persons who are not poor.¹⁴

More generally, a policy implication of the present paper is that the progressivity of contributions to public insurance should be increased with the specific purpose of neutralizing the reverse-redistribution effect of voluntary private coverage. Moreover, tax incentives for the purchase of private supplementary policies should be avoided.

References

- [1] Barigozzi F. (2003), "Reimbursing Preventive Care", Geneva Papers on Risk and Insurance, forthcoming.
- [2] Blomqvist, A. and P-O. Johansson (1997), "Economic efficiency and mixed public/private insurance", Journal of Public Economics 66, 505-516.
- [3] Boadway R., M. Leite-Monteiro, M. Marchand, P. Pestieau (2002), "Social Insurance and Redistribution", in S.Cnossen (ed.), *Public Finance and Public Policy*, New Yourk: Mc Millan.
- [4] Boadway R., M. Leite-Monteiro, M. Marchand, P. Pestieau (2004), "Social Insurance and Redistribution with Moral Hazard and Adverse Selection", CEPR Discussion Paper No. 4253.
- [5] Cremer, H. and P. Pestieau, "Redistributive Taxation and Social Insurance", International Tax and Public Finance 3(3), 281-95.

¹⁴Nevertheless, with vouchers, there is no role for the public insurance and the advantages in terms of efficiency and redistribution emphasized by the literature on social insurance and redistribution would be lost.

- [6] Doorslaer, E. et al. (2000), "Equity in the Delivery of Health Care in Europe and the US", Journal of Health Economics 19(5), 553-83.
- [7] Ettner, S.L. (1997), "Adverse Selection and the Purchase of Medigap Insurance by the Elderly" Journal of Health Economics 16(5), 543-62.
- [8] Gerdtham, U.G. et al. (1992), "An Econometric Analysis of Health Care Expenditure: A Cross-Section Study of the OECD Countries", Journal of Health Economics 11(1), 63-84.
- [9] Globerman, S. and A. Vining (1998), "A Policy Perspective on "Mixed" Health Care Financial Systems of Business and Economics", Journal of Risk and Insurance 65(1), 57-80.
- [10] Henriet D., Rochet J.C. (1998), "Is Public Health Insurance an Appropriate Instrument for Redistribution?", mimeo University of Toulouse.
- [11] Manning W.G., Newhouse, J.P., Duan, N., Keeler, E.B., Liebowitz, A. and Marquis, M.S. (1987), "Health insurance and the demand for health care; evidence from a randomized experiment", American Economic Review, 77, 251-77.
- [12] Marquis, M.S. and C.E. Phelps (1987), "Price Elasticity and Adverse Selection in the Demand for Supplementary Health Insurance", Economic Inquiry 25(2), 299-313.
- [13] Pauly, M.V. (2000), "The Medicare mix: efficient combinations of social and private health insurance for US elderly", Journal of Health Care Finance 26 (3), 26-37.
- [14] Petretto, A. (1999), "Optimal Social Health Insurance with Supplementary Private Insurance", Journal of Health Economics, 18(6), 727-45.
- [15] Selden, T.M. (1997), "More on the economic efficiency of mixed public/private insurance", Journal of Public Economics 66, 517-523.
- [16] Wagstaff, A. and E. Doorslaer (1992), "Equity in the Finance of Health Care: Some International Comparisons", Journal of Health Economics 11(4), 361-87.
- [17] Wolfe, J.R. and J.H. Goddeeris (1991), "Adverse selection, moral hazard, and wealth effects in the Medigap insurance market", Journal of Health Economics 10, 443-459.

5 Appendix

5.1 The concavity of problem P1

Before calculating the second order condition of P1, let us consider the demand for treatment as defined by (4). By differentiating (4) we find that:

$$\frac{dx}{d\alpha} = -\frac{1}{h''(x)} > 0 \tag{20}$$

Thus, $\frac{d^2x}{d\alpha^2} = \frac{d}{d\alpha} \left(-\frac{1}{h''(x)} \right) = \frac{h'''(x)}{[h''(x)]^2} \frac{dx}{d\alpha}$. Which leads to:

$$\frac{d^2x}{d\alpha^2} = -\frac{h'''(x)}{[h''(x)]^3} > 0 \tag{21}$$

The second-order condition of P1 with respect to α can be written as:

$$pU'(C_I)\left(-2p\frac{\partial x}{\partial \alpha} + \frac{\partial x}{\partial \alpha} - p\alpha\frac{\partial^2 x}{\partial \alpha^2}\right) + pU''(C_I)\left(-px - p\alpha\frac{\partial x}{\partial \alpha} + x\right)^2 + (1-p)U'(C_0)\left(-2p\frac{\partial x}{\partial \alpha} - p\alpha\frac{\partial^2 x}{\partial \alpha^2}\right) + (1-p)U''(C_0)\left(-px - p\alpha\frac{\partial x}{\partial \alpha}\right)^2$$
(22)

A sufficient condition for (22) to be negative is: $\frac{\partial x}{\partial \alpha} - p\alpha \frac{\partial^2 x}{\partial \alpha^2} < 0$. Using (20) and (21) the previous inequality can be rewritten as:

$$\frac{\partial x}{\partial \alpha} \frac{1}{x}$$

or:

$$-\frac{1}{h''(x)}\frac{1}{x} < p\varepsilon_{x,\alpha} \frac{h'''(x)}{\left[h''(x)\right]^2}$$
(23)

From (23) the condition in lemma 1 can be immediately derived.

5.2 Insurance coverage as a normal good

By totally differentiating the first-order condition of problem P1 with respect to α and W we find: $\frac{d\alpha}{dW} = -\frac{\frac{dFOC\alpha}{dQ}}{\frac{dFOC\alpha}{d\alpha}}$, where the denominator is negative under the condition in lemma 1 and:

$$\frac{dFOC\alpha}{dW} = (1-p) x \left[U''(C_I) - U''(C_0) \right] - \alpha \frac{\partial x}{\partial \alpha} E \left[U''(C) \right]$$
 (24)

Because $sign\left(\frac{d\alpha}{dW}\right) = sign\left(\frac{dFOC\alpha}{dW}\right)$ we are interested in the sign of (24). Rearranging (24), $\frac{dFOC\alpha}{dW}$ is positive if:

$$\varepsilon_{x,\alpha} > \frac{(1-p)\left[U''(C_I) - U''(C_0)\right]}{E\left[U''(C)\right]}$$

5.3 Proof of Remark 7

The cross derivative of consumers' expected utility in program P3 is:

$$\frac{\partial^{2}EU}{\partial\alpha\partial\beta} = pU'(C_{I})\left(-p\frac{\partial x}{\partial\beta} + \frac{\partial x}{\partial\beta} - p\alpha\frac{\partial^{2}x}{\partial\alpha\partial\beta}\right)
+pU''(C_{I})\left(-px - p\alpha\frac{\partial x}{\partial\alpha} + x\right)\left(-p\alpha\frac{\partial x}{\partial\beta} + x\right)
+ (1-p)U'(C_{0})\left(-p\frac{\partial x}{\partial\beta} - p\alpha\frac{\partial^{2}x}{\partial\alpha\partial\beta}\right)
+ (1-p)U''(C_{0})\left(-px - p\alpha\frac{\partial x}{\partial\alpha}\right)\left(-p\alpha\frac{\partial x}{\partial\beta}\right)$$
(25)

Notice that, from consumers' demand for treatment, $\frac{\partial x}{\partial \beta} = \frac{\partial x}{\partial \alpha} > 0$ and $\frac{\partial^2 x}{\partial \alpha \partial \beta} = \frac{\partial^2 x}{\partial \alpha^2} > 0$. The third and the fourth term in (25) are negative. The first term is negative when the condition in remark 1 is verified. The second term can be rewritten as:

$$pU''(C_I)\left(-p\alpha\frac{\partial x}{\partial \beta}+x\right)^2-p^2xU''(C_I)\left(-p\alpha\frac{\partial x}{\partial \alpha}+x\right)$$

which is negative if $-p\alpha \frac{\partial x}{\partial \alpha} + x < 0$. Rearranging the previous inequality we find that $\varepsilon_{x,\alpha} > \frac{1}{p}$ is a sufficient condition to have $\frac{\partial^2 EU}{\partial \alpha \partial \beta} < 0$.

5.4 Proof of proposition 2

In the third stage, treatment demand is given by equation (7) and $x^{**} = x(\alpha + \beta)$. The indirect utility function is $v = v(T + P, \alpha + \beta)$. Applying the envelope theorem gives:

$$\frac{\partial v}{\partial T} = \frac{\partial v}{\partial P} = -E\left[U'(C)\right], \quad \frac{\partial v}{\partial \alpha} = \frac{\partial v}{\partial \beta} = xpU'(C_I)$$
 (26)

In the second stage the private insurer solves program (P2) where contract (α, T) is taken as given and consumers' behavior is correctly anticipated. Program (P2) can be written using the indirect utility function $v = v(T + P, \alpha + \beta)$:

$$\max_{\beta, P} \mathcal{L} = v(T + P, \alpha + \beta) + \lambda \left[P - p\beta x \left(\alpha + \beta \right) \right]$$
 (27)

The first-order conditions are:

$$P: \frac{\partial v}{\partial P} + \lambda = 0$$

$$\beta: \frac{\partial v}{\partial \beta} - \lambda \left(px + p\beta \frac{\partial x}{\partial \beta} \right) = 0$$
(28)

Because the solution to problem (27) gives $\beta(\alpha, T)$ and $P(\alpha, T)$, the maximum value function for this problem is defined as $V(\alpha, T)$. By the envelope theorem, from (26) and the first-order conditions (28), we obtain the properties of $V(\alpha, T)$:

$$\frac{\partial V}{\partial T} = \frac{\partial v}{\partial T} = \frac{\partial v}{\partial P} = -\lambda
\frac{\partial V}{\partial \alpha} = \frac{\partial v}{\partial \alpha} - \lambda p \beta \frac{\partial x}{\partial \alpha} = \frac{\partial v}{\partial \beta} - \lambda p \beta \frac{\partial x}{\partial \beta} = \lambda px$$
(29)

Finally in the third stage the public insurer solves program:

$$\max_{\alpha, T} \mathcal{L} = V(T, \alpha) + \gamma \left[T - p\alpha x \left(\alpha, T \right) \right]$$

The first-order conditions are:

$$T: \frac{\partial V}{\partial T} + \gamma \left(1 - p\alpha \frac{\partial x}{\partial T} \right) = 0$$

$$\alpha: \frac{\partial V}{\partial \alpha} - \gamma \left(px + p\alpha \frac{\partial x}{\partial \alpha} \right) = 0$$
(30)

Using (29) and rearranging (30) we find:

$$\alpha \left(\frac{\partial x}{\partial \alpha} + px \frac{\partial x}{\partial T} \right) = 0 \tag{31}$$

Notice that $\frac{\partial x}{\partial T} = -\frac{\partial x}{\partial W}$, then $\frac{\partial x}{\partial \alpha} + px\frac{\partial x}{\partial T} = \frac{\partial x}{\partial \alpha} - px\frac{\partial x}{\partial W}$ where $\frac{\partial x^C}{\partial \alpha} \equiv \frac{\partial x}{\partial \alpha} - px\frac{\partial x}{\partial W}$ corresponds to the derivative of the compensated demand for treatment. In fact, treatment demand is $x^{**} = x\left[\alpha + \beta\left(\alpha, T\right)\right]$, and an increase in α affects x both directly and indirectly through a change in β . By differentiating treatment demand we find that $\frac{\partial x}{\partial \alpha} + px\frac{\partial x}{\partial T} = -\frac{1}{H''(x)}\left(1 + \frac{\partial \beta}{\partial \alpha} - px\frac{\partial \beta}{\partial W}\right)$ which is different from zero. As a consequence, from (31) we find $\alpha = 0$.

5.5 Proof of proposition 3

In the third stage, labor supply is given by equation (16) and treatment demand by (17). The indirect utility function is $v_i = v_i(t, G - P_i, \alpha + \beta_i)$ where i = L, H. Applying the envelope theorem gives:

$$\frac{\partial v_i}{\partial t} = -w_i l_i E \left[U'(C_i) \right]
\frac{\partial v_i}{\partial G} = -\frac{\partial v_i}{\partial P} = E \left[U'(C_i) \right]
\frac{\partial v_i}{\partial \alpha} = \frac{\partial v_i}{\partial \beta_i} = x_i p U'(C_i^I)$$
(32)

In the second stage private insurers solve program (P5) where (t, G, α) are taken as given and consumers' behavior is correctly anticipated. Program (P5) can be written using the indirect utility function $v_i = v_i(t, G - P_i, \alpha + \beta_i)$:

$$\max_{\beta_i, P_i} \mathcal{L}_i = v_i(t, G - P_i, \alpha + \beta_i) + \mu_i \left[P_i - p\beta_i x_i \left(\alpha + \beta_i \right) \right]$$
(33)

The first-order conditions are:

$$P_{i}: \frac{\partial v_{i}}{\partial P_{i}} + \mu_{i} = 0$$

$$\beta_{i}: \frac{\partial v_{i}}{\partial \beta_{i}} - \mu_{i} \left(px_{i} + p\beta_{i} \frac{\partial x_{i}}{\partial \beta_{i}} \right) = 0$$
(34)

Because the solution to problem (P5) gives $\beta_i(t, G, \alpha)$ and $P_i(t, G, \alpha)$, the maximum value function for this problem is defined as $V_i(t, G, \alpha)$. From equations

¹⁵A similar expression can be found in Boadway et al. (2001).

(32) and (34), using the envelope theorem we obtain:

$$\begin{array}{l} \frac{\partial V_{i}}{\partial t} = \frac{\partial v_{i}}{\partial t} = -w_{i}l_{i}E\left[U'(C_{i})\right] - \mu_{i}p\beta_{i}\frac{\partial x_{i}}{\partial t} \\ \frac{\partial V_{i}}{\partial G} = \frac{\partial v_{i}}{\partial G} = -\frac{\partial v_{i}}{\partial P_{i}} = E\left[U'(C_{i})\right] = \mu_{i} \\ \frac{\partial V_{i}}{\partial \alpha} = \frac{\partial v_{i}}{\partial \alpha} - \mu_{i}p\beta_{i}\frac{\partial x_{i}}{\partial \alpha} = \frac{\partial v_{i}}{\partial \beta_{i}} - \mu_{i}p\beta_{i}\frac{\partial x_{i}}{\partial \beta_{i}} = \mu_{i}px_{i} \end{array}$$

Finally, in the third stage the public insurer solves program:

$$\max_{t,G,\alpha} \mathcal{L} = \sum_{i} \lambda_{i} V_{i}(t,G,\alpha) + \gamma \left[t \sum_{i} \lambda_{i} w_{i} l_{i}(t) - G - p\alpha \sum_{i} \lambda_{i} x_{i}(t,G,\alpha) \right]$$
(35)

The first-order conditions are:

$$t: \sum_{i} \lambda_{i} \frac{\partial V_{i}}{\partial t} + \gamma \left[\sum_{i} \lambda_{i} w_{i} l_{i} + t \sum_{i} \lambda_{i} w_{i} \frac{\partial l_{i}}{\partial t} - p \alpha \sum_{i} \lambda_{i} \frac{\partial x_{i}}{\partial t} \right] = 0$$

$$G: \sum_{i} \lambda_{i} \frac{\partial V_{i}}{\partial G} + \gamma \left[-1 - p \alpha \sum_{i} \lambda_{i} \frac{\partial x_{i}}{\partial G} \right] = 0$$

$$\alpha: \sum_{i} \lambda_{i} \frac{\partial V_{i}}{\partial \alpha} + \gamma \left[-p \sum_{i} \lambda_{i} x_{i} - p \alpha \sum_{i} \lambda_{i} \frac{\partial x_{i}}{\partial \alpha} \right] = 0$$

$$(36)$$

Rearranging first-order condition with respect to G:

$$\sum_{i} \lambda_{i} \left[\frac{\mu_{i}}{\gamma} - 1 - p\alpha \frac{\partial x_{i}}{\partial G} \right] = 0$$

Let us define $b_i \equiv \frac{\mu_i}{\gamma} - p\alpha \frac{\partial x_i}{\partial G}$ the net marginal social utility of income for type-i consumers. From the previous equation:

$$E(b) = 1 \tag{37}$$

It is well known in the optimal taxation theory that when $b_H < b_L$ redistributing income from type-H to type-L is socially desirable.

Using (37) and rearranging first-order condition with respect to α we find:

$$E[bx] - E(x) - \alpha \sum_{i} \lambda_{i} \left(\frac{\partial x_{i}}{\partial \alpha} - px_{i} \frac{\partial x_{i}}{\partial G} \right) = 0$$
 (38)

where, as in appendix 5.4, $\frac{\partial x_i^C}{\partial \alpha} \equiv \frac{\partial x_i}{\partial \alpha} - px_i \frac{\partial x_i}{\partial G}$ corresponds to the derivative of the compensated demand for treatment for type-*i* consumers. Equation (38) can be rewritten as:

$$\alpha = \frac{cov\left[b, x\right]}{\sum_{i} \lambda_{i} \frac{\partial x_{i}^{C}}{\partial x_{i}}} \tag{39}$$

Presumably it is $b_H < b_L$, while, under condition $C.1, x_H > x_L$. Thus cov[b, x] < 0

Let us study the sign of $\frac{\partial x_i^C}{\partial \alpha}$. What follows is adapted from Boadway *et al.* (2001).

From appendix 5.4 we know that $\frac{\partial x_i^C}{\partial \alpha} \equiv \frac{\partial x_i}{\partial \alpha} - p x_i \frac{\partial x_i}{\partial G} = -\frac{1}{H''(x)} \left(1 + \frac{d\beta_i}{d\alpha} - p x_i \frac{d\beta_i}{dG} \right)$.

To find the sign of $\frac{\partial x_i^C}{\partial \alpha}$ we need to calculate the expressions for $\frac{d\beta_i}{d\alpha}$ and $\frac{d\beta_i}{dG}$ from the second stage, that is from the maximization of expected utility by the private firm. Notice that we can use the result concerning strategic substitutability

of section 2.3 even here. In fact, also in the sequential game the private firm maximizes consumers' expected utility given (t,G,α) . Under the condition in remark 7, $\frac{\partial^2 EU}{\partial \alpha \partial \beta} < 0$ holds when the derivative of the private coverage with respect to the public one is considered. Thus, $\frac{d\beta_i}{d\alpha} < 0$. While, from remark 3, we know that $\frac{d\beta_i}{dG} > 0$. First-order condition (18) can be rewritten as:

$$\Delta_{i} = U'(C_{i}^{I})x_{i} - E\left[U'\left(C_{i}\right)\right]\left(x_{i} + \beta_{i}\frac{\partial x_{i}}{\partial \beta_{i}}\right)$$

$$\tag{40}$$

By totally differentiating (40) we find:

$$\frac{\partial \Delta_i}{\partial \beta_i} d\beta_i + \frac{\partial \Delta_i}{\partial \alpha} d\alpha + \frac{\partial \Delta_i}{\partial G} dG = 0$$

such that:

$$\frac{d\beta_i}{d\alpha} = -\frac{\frac{\partial \Delta_i}{\partial \alpha}}{\frac{\partial \Delta_i}{\partial \beta_i}} \quad \text{and} \quad \frac{d\beta_i}{dG} = -\frac{\frac{\partial \Delta_i}{\partial G}}{\frac{\partial \Delta_i}{\partial \beta_i}}$$

where $\frac{\partial \Delta_i}{\partial \beta_i} < 0$ when condition in lemma 1 holds, such that $\frac{\partial \Delta_i}{\partial \alpha} < 0$. Taking into account that in stage three $\frac{dx_i}{d\alpha} = \frac{dx_i}{d\beta_i}$ and $\frac{d^2x_i}{d\alpha^2} = \frac{d^2x_i}{d\beta_i^2} = \frac{d^2x_i}{d\alpha d\beta_i}$ we find:

$$\frac{\partial \Delta_i}{\partial G} = U''(C_i^I)x_i - E\left[U''\left(C_i\right)\right]\left(x_i + \beta_i \frac{\partial x_i}{\partial \beta_i}\right) > 0 \tag{41}$$

$$\frac{\partial \Delta_{i}}{\partial \alpha} = p\beta_{i} \frac{dx_{i}}{d\alpha} \frac{\partial \Delta_{i}}{\partial G} + \frac{dx_{i}}{d\alpha} U'\left(C_{i}^{I}\right) + x_{i} U''\left(C_{i}^{I}\right) \left[x_{i} - p\left(x_{i} + \beta_{i} \frac{\partial x_{i}}{\partial \beta_{i}}\right)\right] \\
-E\left[U'\left(C_{i}\right)\right] \left(\frac{dx_{i}}{d\alpha} + \beta_{i} \frac{\partial^{2} x_{i}}{\partial \alpha \partial \beta_{i}}\right) \tag{42}$$

$$\frac{\partial \Delta_{i}}{\partial \beta_{i}} = \frac{\partial \Delta_{i}}{\partial \alpha} - px_{i} \frac{\partial \Delta_{i}}{\partial G} - \frac{\partial x_{i}}{\partial \beta_{i}} E\left[U'\left(C_{i}\right)\right]$$

$$\tag{43}$$

From (43) $\frac{\partial \Delta_i}{\partial \beta_i} < \frac{\partial \Delta_i}{\partial \alpha} < 0$. Thus, $-1 < \frac{d\beta_i}{d\alpha} < 0$: public coverage leads to less than complete crowding-out of private insurance. Notice that, concerning aggregate coverage, $\frac{\partial (\alpha + \beta_i)}{\partial \alpha} = 1 + \frac{d\beta_i}{d\alpha} > 0$ holds. This means that, even if an increase in public coverage makes private coverage decrease, aggregate coverage increases as well.

Finally, using the expression in (41), (42) and (43), $1 + \frac{d\beta_i}{d\alpha} - px \frac{d\beta_i}{dG}$ can be rewritten as:

$$1 - \frac{\frac{\partial \Delta_{i}}{\partial \alpha}}{\frac{\partial \Delta_{i}}{\partial \beta_{i}}} + px_{i} \frac{\frac{\partial \Delta_{i}}{\partial G}}{\frac{\partial \Delta_{i}}{\partial \beta_{i}}} = \frac{-\frac{\partial x_{i}}{\partial \beta_{i}} E\left[U'\left(C_{i}\right)\right]}{\frac{\partial \Delta_{i}}{\partial \beta_{i}}} > 0.$$

As a consequence $\frac{\partial x_i^C}{\partial \alpha}$ is negative as the denominator in (39). Thus the public coverage is negative.

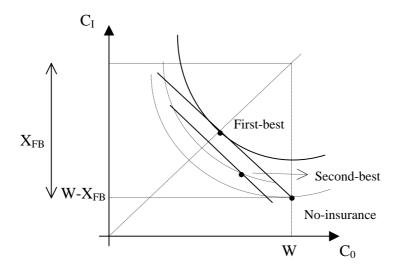


Figure 1: the efficient quantity of treatment and the second-best contract.

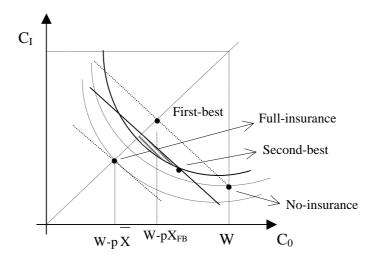


Figure 2: the amount of treatment in first-best and in full-insurance.

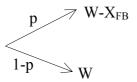


Figure 3: lottery L

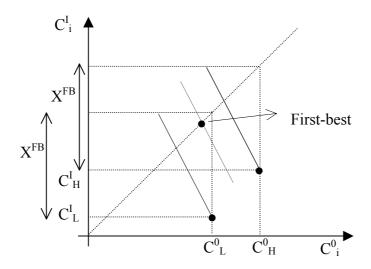


Figure 4: the first-best allocation with heterogenous consumers.